Xiaojun

Feel the Power of Screws

Carbon Steel • Stainless Steel • Bi-Metal



Company Introduction

Handan Xiaojun Fastener Manufacturing Co.,Ltd. It's located in China's largest fastener production base in Yongnian, Hebei province. Xiaojun is a large private enterprise with high standards of fastener production and scientific research, whose industrial products are sold all over the world. The company adheres to the business tenet of quality excellence, strict management and put reputation first. We have been selecting superior steel raw materials and employing senior technical staffs. As the industry develops, upgrades and transforms, the high strength threaded bars brought us new opportunities since 2009. Under this background we decide to produce self drilling screws.

The main products are: Carbon Steel and Stainless Steel Self-Drilling Screws and Self-Tapping Screws, Xiaojun has thousand sets of cold-forming machines, tapping, drilling, punching machines and other CNC equipment.

Xiaojun focus on manufacturing high quality products and providing professional sales service, we are also willing to cooperate with clients worldwide sincerely.





Screw Data		07
Mechanical Data I		08
		00
Mechanical Data II	Elannannanna	09
Mechanical Data III		10
Medium duty Hex Washer Head	(I) mannan	11
Slotted Hex Washer Head	a finne	13
	Minim	15
Phillips Pan Head	<u> </u>	LT2
Phillips Truss Head		17
Phillips Countersunk Head	() mum	19
Phillips Countersunk Head With Ribs(Nibs)		21
Phillips Countersunk Head With Ribs(Nibs) And Wings		23
Medium duty Hex Washer Head		25
Phillips Bugle Head		27
Phillips Wafer Head		29
Unslotted Hex Washer Head		31

Phillips Pan Head		33
Phillips Truss Head	× anno	35
Phillips Countersunk Head		37
Bi-Metal Hex Washer Head		39
Knurled Double Thread Hex Washer Head		41
Phillips Pan Head	Jume	43
Phillips Truss Head	()attatas	45
Phillips Bugle head Hi-Lo thread		47
Slotted Hex Washer Head		49
Torx Washer Head Knurled		51
Phillips Countersunk Head Hi-Low		53
Unslotted Hex Flange Head		55
More Products of Stainless Steel Screws		57
Environment Characteristics		59
TxiAOJUN Feel the Power of Screws		61
410 Stainless Steel		63

What is Anti-corrosion R3 & R4?		64
SUS304/316 Bi-metal		66
Ruspert	\checkmark	71
Ruspert Coating - Super Anti-corrosion		73
Ruspert Coating Processes		73
Salt-spray Test Result		74
DIN50018 Testing In Alternating Condensation Atomosphere Containing Sul	phur Dioxide	75
Painted System		80
RAL Colors	<i>i</i>	80
Packaging Box	Law Names	84
Control In Screw Quality	4	85
Certifications		86
Production Process		87
Packing & Shipping		88
Products in the World		89







TXIAOJUN Feel the Power of Screws

Professional

Provides expertise and technology in fasteners and construction Hardware industry

O Positive

Continuously provide customers with high-quality products and services

• Trustworthy


With 15 years of experience, with the famous $\ensuremath{\mathsf{XiAOJUn}^\circ}\xspace$ brand

• Typical Provide unique solutions to fastener problems

• Ambitious

Offer a range of activities to meet client expectations

Screw Data



Mechanical Data I

• Material

• Coating and Finish

• E.P.D.M Seal

• High grip

C-1022 Steel Case Hardened IND Flange Washer

• Specia

High Grip

• Standard AS 3566 ASTMD 2247 DIN 50018





• Hexagon

Washer Face with E.P.D.M Seal

Nanoplating

Technical description

It is innovative nano scale surface treatment technology that provides inexpensive, high quality and extreme corrosion resistance properties in current competitive markets. Nanoplating is no toxic and no pollution to the environment as reach to world standard.

Characteristics

- Stronger than Bi-metal screws or alloy steel screw without breaking during usage.
- Extreme corrosion resistance for more than 2000 hours salt spray test
- Environment friendly process reduces waste effluent
- Available for ACQ with treated wood
- Excluded lead, cadmium and other heavy metal
- Meets WEEE and ROHS directive from European Union and ELF (End of Life Vehicle) directive for eliminating hazardous chemicals

Resistance Performance

Salt Spray [ASTM B117]	2000 hours
Kesternich [DIN 50018 2.0L (SO2)]	25 cycles
Acid Resistance [ASTM D-1308]	320 hours
Heat Resistance [250°C]	15 hours
Meet Australia Standard	As 3566 CLASS 4

Resistance Performance

	Thickness	Salt Spray Test	Kesternich
Nanoplating	20 mu	2000 hours passed	25 cycles
C4 + Coating	60 - 70 mu	1500 hours passed	20 cycles

Note : the test results shown above are the result of laboratory tests and are guidance purpose only

Mechanical Data II

Shear Strength

Gauge	#6	#8	#10	#12	#14
MM	3.5	4.2	4.8	5.5	6.3
Kn	2.93	4.36	6.28	8.36	12.27
	2.95	4.50	0.20	0.50	12.27

Tensile Strength

Gauge	#6	#8	#10	#12	#14	_
MM	3.5	4.2	4.8	5.5	6.3	.
Kn	5.0	7.0	10.0	12.5	17.0	

Torsional Strength

Gauge	#6	#8	#10	#12	#14
MM	3.5	4.2	4.8	5.5	6.3
Kn	2.8	4.5	6.5	10.0	14.0

aunununununu 🕬

Pull-out Strength

Gauge	Drill P	oint #2, #	#3			#5		- M
MM	1.6	2.0	2.5	3.0	3.2	5.0	6.0	
Kn	3.82	4.93	6.32	7.92	9.30	11.21	12.50	{\text{transmission}}

Performance And Mechanical Data

	Steel Thickness	4.8mm (#10)	5.5mm (#12)	6.3mm (#14)
Shear Strength (N)		6700	10400	13400
Tensile Strength (N)		9500	13900	15500
Torsional Strength (N-M))	6.5	10.0	14.0
Pull-out Strength (N)	2.3 mm	4690	4700	5000
	3.2 mm	7480	7610	7930
	4.5 mm	9680	12700	13500
	6.0 mm		13900	15000
Drilling Capacity	max. mm	3.5	4.5	6.0

The test results shown above are the result of laboratory tests and are guidance purpose only.

Mechanical Data III

Shear Strength

Self Drilling Screws	Size	Drill Point	Drill Capacity (m/m) max.
	M3.5 (#6), M3.9 (#7)	#2	0.5 - 1.0 mm
	M4.2 (#8)	#2	1.0 - 2.0 mm
	M4.8 (#10)	#2	1.0 - 2.0 mm
	M4.8 (#10)	#3	1.0 - 3.0 mm
	M5.5 (#12), M6.3 (#14)	#3	2.0 - 4.0 mm
		#4	7.0 - 8.0 mm
		#5	10.0 - 12.0 mm
Drywall Screws		Point NO.	Drill Capacity (m/m) max.
			0.7 - 1.0 mm

Plating

Types	Salt Spray Test/hrs	Kesternich/cycles
Zinc	24 - 36	_
Yellow Zinc	24 - 36	_
Black Phosphate	24 - 36	_
Grey Phosphate	24 - 36	_
Dacromet	500 - 1000	_
Ruspert	500 - 1000	—
Mechanical Galvanizing	500 - 1000	_
Mechanical Galvanizing+Coating	1000 - 1500	15 - 20
Nanoplating	1500 - 2000	20 - 25

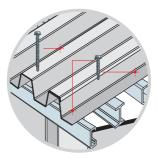
Washer Material' s General Properties

Physical Properties	E.P.D.M	P.V.C
Age-Heat Resistance	•	×
Cold Resistance	•	×
Weather Resistance	•	×
Ozone Resistance	•	0
Oil Resistance	•	×
Bending Strength	0	×
Wear Resistance	0	×
Repulsive Elasticity	0	×
Compressive Distortion	0	0
• EXCELLENT OPOOR	× GOOD	

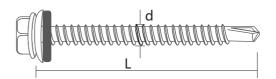
The test results shown above are the result of laboratory tests and are guidance purpose only.

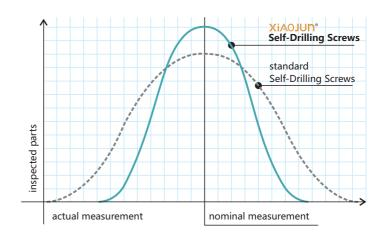
Medium duty **Hex Washer Head**

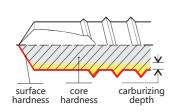




XiAOJUN[®] Suggested drill point #3 maximum drill capacity of 5mm



















Point

dp3

dp 5







11

- For medium duty purpose
- Roof deck to steel framing
- Accessories to steel framing

Features

- Precise cutting edges to improve drill performance with less effort
- Point to thread design maximize pullout performance and minimizes backout

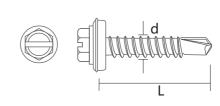
Specifications			
Head Style	Hex Washer head	Product Type	Self-drilling screw
Drive Socket	3/8"	Material	C1022A Carbon steel
Drill Point	Xiaojun®-#3 drill point	Threads Per Inch	14
Diameter	#14	Diameter [mm]	6.3 mm
Width Across Flats [Inches]	0.374"	Width Across Flats [mm]	9.5mm
Thread Major Dia [Inches]	0.248"	Thread Major Dia [mm]	6.3 mm
Thread Minor Dia [Inches]	0.2"	Thread Minor Dia [mm]	5.1mm
Drill Capacity Max [Inches]	0.237"	Drill Capacity Range [mm]	6mm
Washer	EPDM Washer		

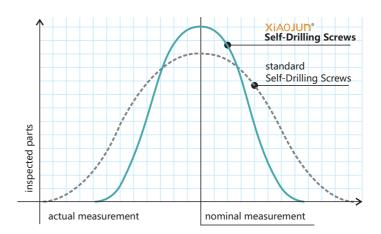
Size	Length (inch)	Length (mm)	Drill Point (m/m)	Drill Capacity (m/m)
	3/4"	19	#3	2.0 - 4.0
-	1"	25	#3	2.0 - 4.0
-	1-1/4"	32	#3	2.0 - 4.0
#12-14	1-1/2"	38	#3	2.0 - 4.0
M5.5	2"	50	#3	2.0 - 4.0
-	2-1/2"	63	#3	2.0 - 4.0
-	3"	75	#3	2.0 - 4.0
	3/4"	19	#3	2.0 - 4.0
-	1"	25	#3	2.0 - 4.0
-	1-1/4"	32	#3	2.0 - 4.0
	1-1/2"	38	#3	2.0 - 4.0
#14-14	2"	50	#3	2.0 - 4.0
M6.3	2-1/2"	63	#3	2.0 - 4.0
-	3"	75	#3	2.0 - 4.0
	4"	100	#3	2.0 - 4.0
-	5"	125	#3	2.0 - 4.0

Slotted **Hex Washer Head**



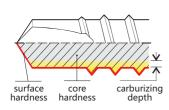
XiAOJUn[®] Suggested drill point #3 maximum drill capacity of 5mm





Point

Ruspert







-plated



-plated











Magni





- Roof and skin sheet to steel
- Residential steel frame construction
- For light duty purpose

Features

- Precise cutting edges to improve drill performance with less effort
- Point to thread design maximize pullout performance and minimizes backout

Specifications			
Head Style	Hex Washer head	Product Type	Self-drilling screw
Drive Socket	3/8"	Material	C1022A Carbon steel
Drill Point	Xiaojun®-#3 drill point	Threads Per Inch	14
Diameter	#14	Diameter [mm]	6.3 mm
Width Across Flats [Inches]	0.374"	Width Across Flats [mm]	9.5mm
Thread Major Dia [Inches]	0.248"	Thread Major Dia [mm]	6.3 mm
Thread Minor Dia [Inches]	0.2"	Thread Minor Dia [mm]	5.1mm
Drill Capacity Max [Inches]	0.237"	Drill Capacity Range [mm]	6mm
Washer	EPDM Washer		

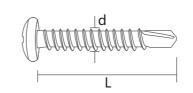
Size	Length (inch)	Length (mm)	Drill Point (m/m)	Drill Capacity (m/m)
	3/4"	19	#3	2.0 - 4.0
-	1"	25	#3	2.0 - 4.0
-	1-1/4"	32	#3	2.0 - 4.0
#12-14	1-1/2"	38	#3	2.0 - 4.0
M5.5	2"	50	#3	2.0 - 4.0
-	2-1/2"	63	#3	2.0 - 4.0
-	3"	75	#3	2.0 - 4.0
	3/4"	19	#3	2.0 - 4.0
-	1"	25	#3	2.0 - 4.0
-	1-1/4"	32	#3	2.0 - 4.0
-	1-1/2"	38	#3	2.0 - 4.0
#14-14	2"	50	#3	2.0 - 4.0
M6.3	2-1/2"	63	#3	2.0 - 4.0
	3"	75	#3	2.0 - 4.0
-	4"	100	#3	2.0 - 4.0
-	5"	125	#3	2.0 - 4.0

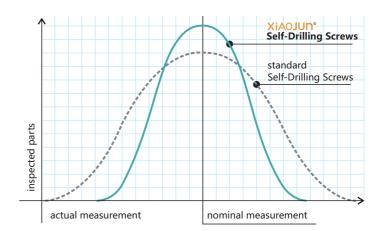
Phillips **Pan Head**





XiAOJUn[®] Suggested drill point #2 maximum drill capacity of 2mm and drill point #3 maximum drill capacity of 5mm

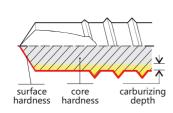




Point

dpZ

#2





YZP

Yellow Zinc

-plated

White Zinc

-plated











Magni

dp





Ruspert

Climaseal



- Skin sheet to steel
- Residential steel frame construction
- For light duty purpose
- Suitable for stitching 1 thick & 1 thin steel plate

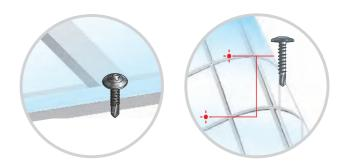
Features

- Pan head design on purpose using
- Non-walking point provides fast material engagement

Specifications			
Drive Socket	#2 Phillips	Product Type	Self-drilling screw
Diameter	#10	Diameter [mm]	4.72 mm
Drill Capacity Max [Inches]	0.150"	Drill Point	XiaoJun®-#2 drill point
Head Style	Pan	Material	Carbon steel
Thread Major Dia	0.186"	Thread Major Dia [mm]	4.72 mm
Thread Minor Dia	0.138"	Thread Minor Dia [mm]	3.51mm
Threads Per Inch	16	Washer	No washer

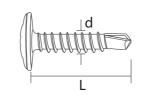
Size	Length (inch)	Length (mm)	Drill Point (m/m)	Drill Capacity (m/m)
	3/8″	10	#2	0.5 - 1.0
#6-20 M3.5	1/2″	13	#2	0.5 - 1.0
1013.5	5/8″	16	#2	0.5 - 1.0
	1/2″	13	#2	1.0 - 2.0
	5/8″	16	#2	1.0 - 2.0
#8-18	3/4″	19	#2	1.0 - 2.0
M4.2	1″	25	#2	1.0 - 2.0
	1-1/4"	32	#2	1.0 - 2.0
	1-1/2"	38	#2	1.0 - 2.0
	1/2″	13	#2	1.0 - 2.0
	5/8″	16	#2	1.0 - 2.0
#10.10	3/4″	19	#2	1.0 - 2.0
#10-16 M4.8	1″	25	#3	1.0 - 3.0
	1-1/4"	32	#3	1.0 - 3.0
	1-1/2"	38	#3	1.0 - 3.0
	2″	50	#3	1.0 - 3.0

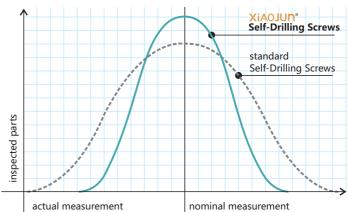
Phillips Truss Head



XiAOJUN[°] Suggested drill point #2 maximum drill capacity of 2mm



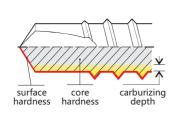




Point

dpZ Drill Pont

#2





Yellow Zinc

-plated

White Zinc

-plated



-plated

Chrome

-plated





Magni





- Residential steel frame construction
- For using in object like polycabonate sheet, shadow cover

Features

- Truss head design on purpose using
- Non-walking point provides fast material engagement

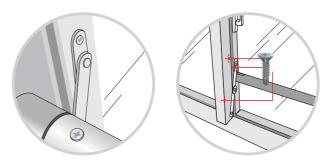
Specifications

Drive Socket	#2 Phillips	Product Type	Self-drilling screw
Diameter	#10	Diameter [mm]	4.72 mm
Drill Capacity Max [Inches]	0.150"	Drill Point	XiaoJun®-#2 drill point
Head Style	Truss	Material	Carbon steel
Thread Major Dia	0.186"	Thread Major Dia [mm]	4.72 mm
Thread Minor Dia	0.138"	Thread Minor Dia [mm]	3.51mm
Threads Per Inch	16	Washer	No washer

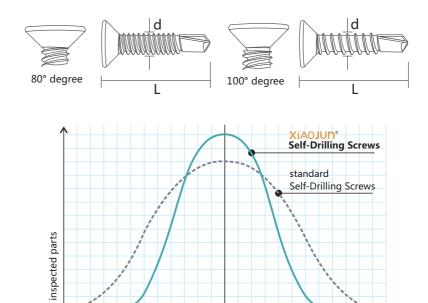
Size	Length (inch)	Length (mm)	Drill Point (m/m)	Drill Capacity (m/m)
	1/2″	13	#2	1.0 - 2.0
	5/8″	16	#2	1.0 - 2.0
#8-18	3/4"	19	#2	1.0 - 2.0
M4.2	1″	25	#2	1.0 - 2.0
	1-1/4"	32	#2	1.0 - 2.0
	1-5/8″	41	#2	1.0 - 2.0

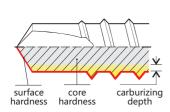
Phillips **Countersunk Head**





XiAOJUn° Suggested drill point #2 maximum drill capacity of 2mm and drill point #3 maximum drill capacity of 5mm







-plated

WZP

White Zinc

-plated



actual measurement



-plated





Point



nominal measurement





RS





19

- Best choice for fastening in window or door frames purpose
- Using in flat surface required
- Using in per-drilled hole for fitting

Features

- Precise cutting edges to improve drill performance
- Countersunk head available for working purpose

Specifications

Drive Socket	#2 Phillips	Product Type	Self-drilling screw
Diameter	#10	Diameter [mm]	4.72 mm
Drill Capacity Max [Inches]	0.150"	Drill Point	XiaoJun®-#2 drill point
Head Style	CSK	Material	Carbon steel
Thread Major Dia	0.186"	Thread Major Dia [mm]	4.72 mm
Thread Minor Dia	0.138"	Thread Minor Dia [mm]	3.51mm
Threads Per Inch	16	Washer	No washer

Size	Length (inch)	Length (mm)	Drill Point (m/m)	Drill Capacity (m/m)
	3/8″	10	#2	0.5 - 1.0
#6-20 M3.5	1/2″	13	#2	0.5 - 1.0
1110.0	5/8″	16	#2	0.5 - 1.0
	1/2″	13	#2	1.0 - 2.0
	5/8″	16	#2	1.0 - 2.0
#8-18	3/4″	19	#2	1.0 - 2.0
M4.2	1″	25	#2	1.0 - 2.0
	1-1/4"	32	#2	1.0 - 2.0
	1-1/2"	38	#2	1.0 - 2.0
	1/2″	13	#2	1.0 - 2.0
	5/8″	16	#2	1.0 - 2.0
	3/4″	19	#2	1.0 - 2.0
#10-16	1″	25	#3	1.0 - 3.0
M4.8	1-1/4"	32	#3	1.0 - 3.0
	1-1/2"	38	#3	1.0 - 3.0
	2″	50	#3	1.0 - 3.0

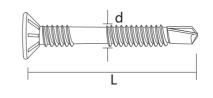
Phillips Countersunk Head With Ribs(Nibs)

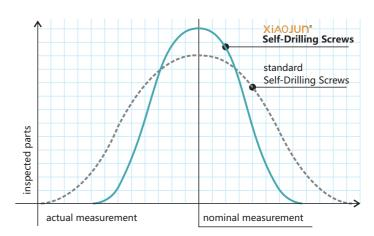






XiAOJUN[®] Suggested drill point #2 maximum drill capacity of 2mm and drill point #3 maximum drill capacity of 5mm

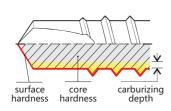




Point

RS

Ruspert





White Zinc

-plated













- Best choice for fastening in window or door frames purpose
- Using in flat surface required
- Using in per-drilled hole for fitting

Features

- Precise cutting edges to improve drill performance
- Countersunk head available for working purpose

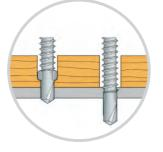
Specifications

Drive Socket	#2 Phillips	Product Type	Self-drilling screw
Diameter	#10	Diameter [mm]	4.72 mm
Drill Capacity Max [Inches]	0.150"	Drill Point	XiaoJun®-#2 drill point
Head Style	CSK	Material	Carbon steel
Thread Major Dia	0.186"	Thread Major Dia [mm]	4.72 mm
Thread Minor Dia	0.138"	Thread Minor Dia [mm]	3.51mm
Threads Per Inch	16	Washer	No washer

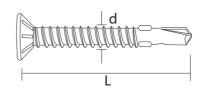
Size	Length (inch)	Length (mm)	Drill Point (m/m)	Drill Capacity (m/m)
	3/8″	10	#2	0.5 - 1.0
#6-20 M3.5	1/2″	13	#2	0.5 - 1.0
111010	5/8″	16	#2	0.5 - 1.0
	1/2″	13	#2	1.0 - 2.0
	5/8″	16	#2	1.0 - 2.0
#8-18	3/4″	19	#2	1.0 - 2.0
M4.2	1″	25	#2	1.0 - 2.0
	1-1/4"	32	#2	1.0 - 2.0
	1-1/2"	38	#2	1.0 - 2.0
	1/2"	13	#2	1.0 - 2.0
	5/8″	16	#2	1.0 - 2.0
	3/4"	19	#2	1.0 - 2.0
#10-16	1″	25	#3	1.0 - 3.0
M4.8	1-1/4"	32	#3	1.0 - 3.0
	1-1/2"	38	#3	1.0 - 3.0
	2″	50	#3	1.0 - 3.0

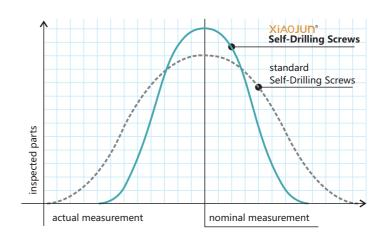
Phillips **Countersunk Head With Ribs(Nibs) And Wings**

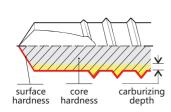
T T TI II П T 11 II.



XiAOJUN[®] Suggested drill point #3 maximum drill capacity of 5mm and drill point #4 maximum drill capacity of 8mm









WZP

White Zinc

-plated











RS

Ruspert







- Best choice for fastening in window or door frames purpose
- Using in flat surface required
- Using in per-drilled hole for fitting

Features

- Precise cutting edges to improve drill performance
- Countersunk head available for working purpose

Specifications

Drive Socket	#2 Phillips	Product Type	Self-drilling screw
Diameter	#10	Diameter [mm]	4.72 mm
Drill Capacity Max [Inches]	0.150"	Drill Point	XiaoJun®-#2 drill point
Head Style	CSK	Material	Carbon steel
Thread Major Dia	0.186"	Thread Major Dia [mm]	4.72 mm
Thread Minor Dia	0.138"	Thread Minor Dia [mm]	3.51mm
Threads Per Inch	16	Washer	No washer

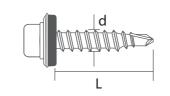
Size	Length (inch)	Length (mm)	Drill Point (m/m)	Drill Capacity (m/m)
	3/8"	10	#2	0.5 - 1.0
#6-20 M3.5	1/2″	13	#2	0.5 - 1.0
	5/8″	16	#2	0.5 - 1.0
	1/2″	13	#2	1.0 - 2.0
	5/8″	16	#2	1.0 - 2.0
#8-18	3/4"	19	#2	1.0 - 2.0
M4.2	1″	25	#2	1.0 - 2.0
	1-1/4"	32	#2	1.0 - 2.0
	1-1/2"	38	#2	1.0 - 2.0
	1/2"	13	#2	1.0 - 2.0
	5/8″	16	#2	1.0 - 2.0
	3/4"	19	#2	1.0 - 2.0
#10-16	1″	25	#3	1.0 - 3.0
M4.8	1-1/4"	32	#3	1.0 - 3.0
	1-1/2"	38	#3	1.0 - 3.0
	2″	50	#3	1.0 - 3.0

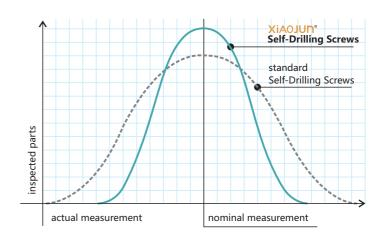
Medium duty **Hex Washer Head**

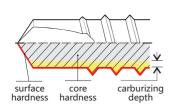




XiAOJUn[®] Suggested drill point #3 maximum drill capacity of 5mm









SS





Steel

WZP YZP White Zinc Yellow Zinc -plated -plated





NI Nickel -plated



Point

dp3







25

Features

• Used for fasten sheet-metal to walls and roofs, the aluminium washer with EPDM rubber covering ensures an effective seal and resistance to aging. Moreover, farmer screws are electro galvanised with coating thickness as available, and various colors as in RAL and RR for selection.

Conditions

- Durable painting
- Ideal for walls and roofs with overlap joints
- Aluminium/Steel washer
- 2.5/3 mm EPDM thickness

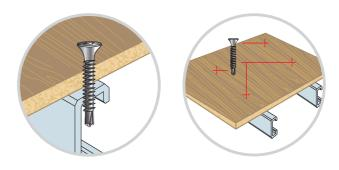
Specifications

opeemeations			
Head Style	Hex Washer head	Product Type	Self-drilling screw
Drive Socket	3/8"	Material	C1022A Carbon steel
Drill Point	Xiaojun®-#3 drill point	Threads Per Inch	14
Diameter	#14	Diameter [mm]	6.3 mm
Width Across Flats [Inches]	0.374"	Width Across Flats [mm]	9.5mm
Thread Major Dia [Inches]	0.248"	Thread Major Dia [mm]	6.3 mm
Thread Minor Dia [Inches]	0.2"	Thread Minor Dia [mm]	5.1mm
Drill Capacity Max [Inches]	0.237"	Drill Capacity Range [mm]	6mm
Washer	EPDM Washer		

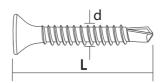
Size	Length (inch)	Length (mm)	Drill Point (m/m)	Drill Capacity (m/m)
	3/4"	19	#3	2.0 - 4.0
-	1"	25	#3	2.0 - 4.0
-	1-1/4"	32	#3	2.0 - 4.0
#12-14	1-1/2"	38	#3	2.0 - 4.0
M5.5	2"	50	#3	2.0 - 4.0
-	2-1/2"	63	#3	2.0 - 4.0
-	3"	75	#3	2.0 - 4.0
	3/4"	19	#3	2.0 - 4.0
-	1"	25	#3	2.0 - 4.0
-	1-1/4"	32	#3	2.0 - 4.0
-	1-1/2"	38	#3	2.0 - 4.0
#14-14	2"	50	#3	2.0 - 4.0
M6.3	2-1/2"	63	#3	2.0 - 4.0
-	3"	75	#3	2.0 - 4.0
-	4"	100	#3	2.0 - 4.0
-	5"	125	#3	2.0 - 4.0

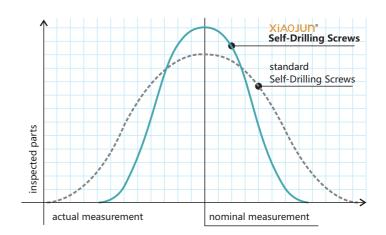
Phillips **Bugle Head**



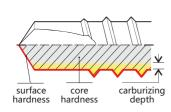


XiAOJUN[®] Suggested drill point #2 maximum drill capacity of 2mm and drill point #3 maximum drill capacity of 5mm





Point









Steel









#2

Ruspert



MG

Magni





- For using in stitch wood to metal
- Using in flat surface required
- Using in pre-drilled hole for fitting

Features

- Precise cutting edges to improve drill performance with less effort
- Bugle head available for working purpose

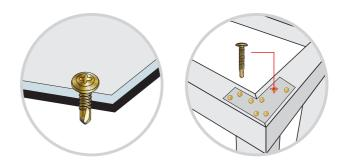
Specifications

Drive Socket	#2 Phillips	Product Type	Self-drilling screw
Diameter	#10	Diameter [mm]	4.72 mm
Drill Capacity Max [Inches]	0.150"	Drill Point	XiaoJun®-#2 drill point
Head Style	Bugle	Material	Carbon steel
Thread Major Dia	0.186"	Thread Major Dia [mm]	4.72 mm
Thread Minor Dia	0.138"	Thread Minor Dia [mm]	3.51mm
Threads Per Inch	16	Washer	No washer

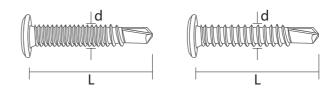
Size	Length (inch)	Length (mm)	Drill Point (m/m)	Drill Capacity (m/m)
	1″	25	#2	0.5 - 1.0
	1-1/8"	28	#2	0.5 - 1.0
#6-20	1-1/4"	32	#2	0.5 - 1.0
M3.5	1-5/8″	41	#2	0.5 - 1.0
	2″	50	#2	0.5 - 1.0
	1″	25	#2	1.0 - 2.0
	1-1/4"	32	#2	1.0 - 2.0
#8-18	2″	50	#2	1.0 - 2.0
M4.2	2-3/8″	60	#2	1.0 - 2.0
	2-5/8″	65	#2	1.0 - 2.0
	3″	75	#2	1.0 - 2.0

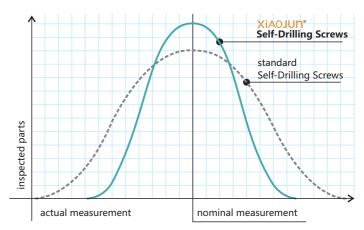
Phillips Wafer Head





XiAOJUN^e Suggested drill point #3 maximum drill capacity of 5mm





surface core carburizing depth



Yellow Zinc

-plated

Chrome

-plated

White Zinc

-plated



Nickel

-plated



Point









- Roof and skin sheet to steel
- Residential steel frame construction
- For light duty purpose

Features

- Wafer head design on purpose using
- Non-walking point provides fast material engagement

Specifications			
Drive Socket	#2 Phillips	Product Type	Self-drilling screw
Diameter	#10	Diameter [mm]	4.72 mm
Drill Capacity Max [Inches]	0.150"	Drill Point	XiaoJun®-#2 drill point
Head Style	Wafer	Material	Carbon steel
Thread Major Dia	0.186"	Thread Major Dia [mm]	4.72 mm
Thread Minor Dia	0.138"	Thread Minor Dia [mm]	3.51mm
Threads Per Inch	16	Washer	No washer

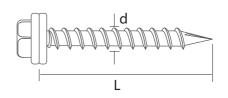
Size	Length (inch)	Length (mm)	Drill Point (m/m)	Drill Capacity (m/m)
	5/8″	16	#2	1.0 - 2.0
#10-16	7/8″	22	#2	1.0 - 2.0
M4.8	1-1/4"	32	#3	1.0 - 3.0
	1-1/2"	38	#3	1.0 - 3.0
	5/8″	16	#2	1.0 - 2.0
#10-24	7/8″	22	#2	1.0 - 2.0
M4.8	1-1/4"	32	#3	1.0 - 3.0
	1-1/2"	38	#3	1.0 - 3.0

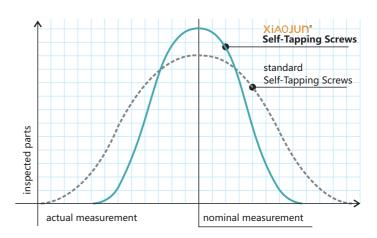
Unslotted **Hex Washer Head**

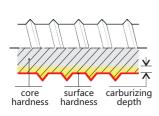




XiAOJUN[®] Suggested use for self starting in thin (.015-.050 thick) metal or resin-filled plywood.













Steel

-plated



-plated



-plated





Ruspert

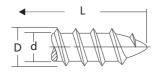
Point

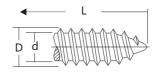
Type-**A**



Magni







THRE	THREADS FOR SELF-TAPPING SCREWS TYPE A ANSI B18.6.4								
				D	C	ł	L		Minimum
Nominal Size or Basic Screw Diameter		Threads Per Inch	,		Minor D	Minor Diameter		These Lengths or Shorter Have AB Threads	
			Мах	Min	Мах	Min	90o Heads	Csk Heads	SCREWS ONLY)
6	0.1380	18	.141	.136	.102	.096	1/4	5/16	24
7	0.1510	16	.158	.152	.114	.108	5/16	3/8	30
8	0.1640	15	.168	.162	.123	.116	3/8	7/16	39
10	0.1900	12	.194	.188	.133	.126	3/8	1/2	48
12	0.2160	11	.221	.215	.162	.155	7/16	9/16	83
14	0.2420	10	.254	.248	.185	.178	1⁄2	5/8	125
20	0.3200	9	.333	.327	.234	.226	11/16	13/16	250
24	0.3720	9	.390	.383	.291	.282	3/4	1	492
Tole	erance	on Lei	ngth	Up to	1" Incl.:	±0.03	0	ver 1": =	±0.05

THRE	THREADS FOR SELF-TAPPING SCREWS TYPE AB							ASM B18.6	E 5.4-1998
				D	c	1	L		Minimum
Nominal Size or Basic Screw Diameter		Threads Per Inch			Minor Diameter		Minimum Practical Screw Length		Torsional Strength, Ibin. (STEEL SCREWS
			Мах	Min	Max	Min	90o Heads	Csk Heads	ONLY)
2	.0860	32	.088	.082	.064	.060	3/16	7/32	4
3	.0990	28	.101	.095	.075	.071	3/16	1/4	9
4	.1120	24	.114	.108	.086	.082	7/32	9/32	13
5	.1250	20	.130	.123	.094	.090	1/4	5/16	18
6	.1380	20	.139	.132	.104	.099	9/32	11/32	24
7	.1510	19	.154	.147	.115	.109	5/16	3/8	30
8	.1640	18	.166	.159	.122	.116	5/16	3/8	39
10	.1900	16	.189	.182	.141	.135	3/8	7/16	56
12	.2160	14	.215	.208	.164	.157	7/16	21/32	88
1/4	.2500	14	.246	.237	.192	.185	1/2	19/32	142
5/16	.3125	12	.315	.306	.244	.236	5/8	3/4	290
3/8	.3750	12	.380	.371	.309	.299	3/4	29/32	590
Tole	erance	on Lei	ngth	Up to	1" Incl.:	±0.03	0	ver 1": ±	±0.05

Description	A thread forming tapping screw with wider spaced threads than a Type-AB and a gimlet point					
Applications/ Advantages	For self starting in thin (.015050 thick) metal or resin-filled plywood. 18-8 Stainless steel tapping screws may be used inapplications which require general atmospheric corrosion resistance. Fastening stainless steel parts to aluminum or steel can cause a type of corrosion known as a galvanic couple in some environments.					
Material	Steel: AISI 1016 - 1024 or equivalent steel. Stainless: Austenitic 18-8 stainless steel					
Heat Treatment (Steel only)	Screws shall be quenched in liquid and then tempered by reheating to 650°F minimum.					
Surface Hardness	Steel: Rockwell C45 minimum					
Case Depth (Steel only)	No. 6 diameter: .002007 No. 8 thru 12 diameter: .004009 1/4" and larger: .005011					
Core Hardness (after tempering)	Steel: Rockwell C28 - 38					
Plating	See Appendix-A for information on plating of steel screws.					

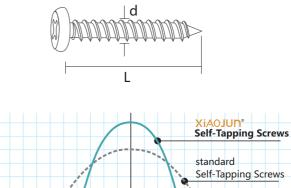
Description	A thread forming tapping screw with spaced threads and a gimlet point					
Applications/ Advantages	For self starting in thin metal or resin-filled plywood. Recommended over a Type-A, particularly in brittle materials.					
Material	Steel: AISI 1016 - 1024 or equivalent steel. Stainless: 18-8 stainless steel.					
Heat Treatment (Steel only)	Screws shall be quenched in liquid and then tempered by reheating to 650°F minimum.					
Surface Hardness	Steel: Rockwell C45 minimum					
Case Depth (Steel only)	No. 4 thru 6 diameter: .002007 No. 8 thru 12 diameter: .004009 1/4" and larger: .005011					
Core Hardness (after tempering)	Steel: Rockwell C28 - 38					
Plating	See Appendix-A for plating information.					

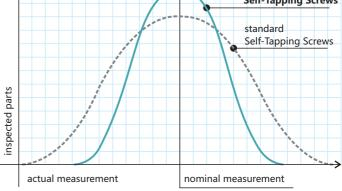
Phillips Pan Head





XiAOJUD[®] Suggested use for self starting in thin (.015-.050 thick) metal or resin-filled plywood.



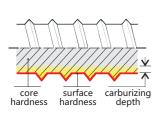


Point

Type-**A**

Type-A

Ruspert











-plated





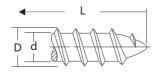


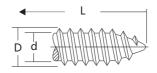
Magni

Type-AB

Type-AB







THREADS FOR SELF-TAPPING SCREWS TYPE A ANSI B18.6.4									
		Threads Per Inch	D		d		L		Minimum Torsional Strength, Ibin. (STEEL
Nominal Size or Basic Screw Diameter			Major Diameter		Minor Diameter		These Lengths or Shorter Have AB Threads		
			Мах	Min	Мах	Min	90o Heads	Csk Heads	SCREWS ONLY)
6	0.1380	18	.141	.136	.102	.096	1/4	5/16	24
7	0.1510	16	.158	.152	.114	.108	5/16	3/8	30
8	0.1640	15	.168	.162	.123	.116	3/8	7/16	39
10	0.1900	12	.194	.188	.133	.126	3/8	1/2	48
12	0.2160	11	.221	.215	.162	.155	7/16	9/16	83
14	0.2420	10	.254	.248	.185	.178	1⁄2	5/8	125
20	0.3200	9	.333	.327	.234	.226	11/16	13/16	250
24	0.3720	9	.390	.383	.291	.282	3/4	1	492
Tole	Tolerance on Length				1" Incl.:	±0.03	0	ver 1": =	±0.05

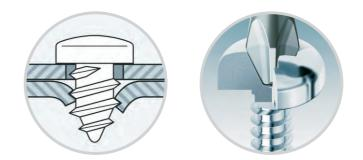
THREADS FOR SELF-TAPPING SCREWS TYPE AB ASME B18.6.4-1998										
		D		d		L		Minimum		
		Threads Per Inch	Major Diameter		Minor Diameter		Minimum Practical Screw Length		Torsional Strength, Ibin. (STEEL	
			Мах	Min	Max	Min	90o Heads	Csk Heads	SCREWS ONLY)	
2	.0860	32	.088	.082	.064	.060	3/16	7/32	4	
3	.0990	28	.101	.095	.075	.071	3/16	1/4	9	
4	.1120	24	.114	.108	.086	.082	7/32	9/32	13	
5	.1250	20	.130	.123	.094	.090	1/4	5/16	18	
6	.1380	20	.139	.132	.104	.099	9/32	11/32	24	
7	.1510	19	.154	.147	.115	.109	5/16	3/8	30	
8	.1640	18	.166	.159	.122	.116	5/16	3/8	39	
10	.1900	16	.189	.182	.141	.135	3/8	7/16	56	
12	.2160	14	.215	.208	.164	.157	7/16	21/32	88	
1/4	.2500	14	.246	.237	.192	.185	1/2	19/32	142	
5/16	.3125	12	.315	.306	.244	.236	5/8	3/4	290	
3/8	.3750	12	.380	.371	.309	.299	3/4	29/32	590	
Tole	Tolerance on Length				Up to 1" Incl.: ±0.03			Over 1": ±0.05		

Description	A thread forming tapping screw with wider spaced threads than a Type-AB and a gimlet point					
Applications/ Advantages	For self starting in thin (.015050 thick) metal or resin-filled plywood. 18-8 Stainless steel tapping screws may be used inapplications which require general atmospheric corrosion resistance. Fastening stainless steel parts to aluminum or steel can cause a type of corrosion known as a galvanic couple in some environments.					
Material	Steel: AISI 1016 - 1024 or equivalent steel. Stainless: Austenitic 18-8 stainless steel					
Heat Treatment (Steel only)	Screws shall be quenched in liquid and then tempered by reheating to 650°F minimum.					
Surface Hardness	Steel: Rockwell C45 minimum					
Case Depth (Steel only)	No. 6 diameter: .002007 No. 8 thru 12 diameter: .004009 1/4" and larger: .005011					
Core Hardness (after tempering)	Steel: Rockwell C28 - 38					
Plating	See Appendix-A for information on plating of steel screws.					

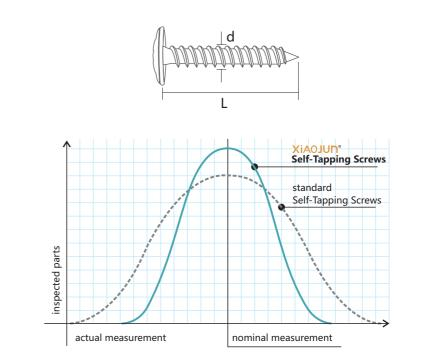
Т

Description	A thread forming tapping screw with spaced threads and a gimlet point					
Applications/ Advantages	For self starting in thin metal or resin-filled plywood. Recommended over a Type-A, particularly in brittle materials.					
Material	Steel: AISI 1016 - 1024 or equivalent steel. Stainless: 18-8 stainless steel.					
Heat Treatment (Steel only)	Screws shall be quenched in liquid and then tempered by reheating to 650°F minimum.					
Surface Hardness	Steel: Rockwell C45 minimum					
Case Depth (Steel only)	No. 4 thru 6 diameter: .002007 No. 8 thru 12 diameter: .004009 1/4" and larger: .005011					
Core Hardness (after tempering)	Steel: Rockwell C28 - 38					
Plating	See Appendix-A for plating information.					

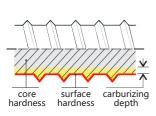
Phillips **Truss Head**



XiAOJUn[®] Suggested use for self starting in thin (.015-.050 thick) metal or resin-filled plywood.



Point







White Zinc

-plated



-plated



















THREADS FOR SELF-TAPPING SCREWS TYPE A ANSI B18.6.4									
					C	ł	L		Minimum
^{**}		Threads Per Inch			Minor Diameter		These Lengths or Shorter Have AB Threads		Torsional Strength, Ibin. (STEEL
			Мах	Min	Мах	Min	90o Heads	Csk Heads	SCREWS ONLY)
6	0.1380	18	.141	.136	.102	.096	1/4	5/16	24
7	0.1510	16	.158	.152	.114	.108	5/16	3/8	30
8	0.1640	15	.168	.162	.123	.116	3/8	7/16	39
10	0.1900	12	.194	.188	.133	.126	3/8	1/2	48
12	0.2160	11	.221	.215	.162	.155	7/16	9/16	83
14	0.2420	10	.254	.248	.185	.178	1⁄2	5/8	125
20	0.3200	9	.333	.327	.234	.226	11/16	13/16	250
24	0.3720	9	.390	.383	.291	.282	3/4	1	492
Tole	Tolerance on Length			Up to	1" Incl.:	±0.03	0	ver 1": =	±0.05

THREADS FOR SELF-TAPPING SCREWS TYPE AB						ASME B18.6.4-1998			
Nominal Size or Basic Screw Diameter				D	d		L		Minimum
		Threads Per Inch	Major Diameter		Minor Diameter		Minimum Practical Screw Length		Torsional Strength, Ibin. (STEEL SCREWS
			Мах	Min	Max	Min	90o Heads	Csk Heads	ONLY)
2	.0860	32	.088	.082	.064	.060	3/16	7/32	4
3	.0990	28	.101	.095	.075	.071	3/16	1/4	9
4	.1120	24	.114	.108	.086	.082	7/32	9/32	13
5	.1250	20	.130	.123	.094	.090	1/4	5/16	18
6	.1380	20	.139	.132	.104	.099	9/32	11/32	24
7	.1510	19	.154	.147	.115	.109	5/16	3/8	30
8	.1640	18	.166	.159	.122	.116	5/16	3/8	39
10	.1900	16	.189	.182	.141	.135	3/8	7/16	56
12	.2160	14	.215	.208	.164	.157	7/16	21/32	88
1/4	.2500	14	.246	.237	.192	.185	1/2	19/32	142
5/16	.3125	12	.315	.306	.244	.236	5/8	3/4	290
3/8	.3750	12	.380	.371	.309	.299	3/4	29/32	590
Tole	erance	on Lei	ngth	Up to	1" Incl.:	±0.03	0	ver 1": ±	±0.05

Description	A thread forming tapping screw with wider spaced threads than a Type-AB and a gimlet point			
Applications/ Advantages	For self starting in thin (.015050 thick) metal or resin-filled plywood. 18-8 Stainless steel tapping screws may be used inapplications which require general atmospheric corrosion resistance. Fastening stainless steel parts to aluminum or steel can cause a type of corrosion known as a galvanic couple in some environments.			
Material	Steel: AISI 1016 - 1024 or equivalent steel. Stainless: Austenitic 18-8 stainless steel			
Heat Treatment (Steel only)	Screws shall be quenched in liquid and then tempered by reheating to 650°F minimum.			
Surface Hardness	Steel: Rockwell C45 minimum			
Case Depth (Steel only)	No. 6 diameter: .002007 No. 8 thru 12 diameter: .004009 1/4" and larger: .005011			
Core Hardness (after tempering)	Steel: Rockwell C28 - 38			
Plating	See Appendix-A for information on plating of steel screws.			

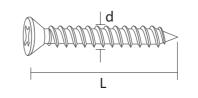
Description	A thread forming tapping screw with spaced threads and a gimlet point			
Applications/ For self starting in thin metal or resin-filled plywo Advantages Recommended over a Type-A, particularly in brittle materials.				
Material	Steel: AISI 1016 - 1024 or equivalent steel. Stainless: 18-8 stainless steel.			
Heat Treatment (Steel only)	Screws shall be quenched in liquid and then tempered by reheating to 650°F minimum.			
Surface Hardness	Steel: Rockwell C45 minimum			
Case Depth (Steel only)	No. 4 thru 6 diameter: .002007 No. 8 thru 12 diameter: .004009 1/4" and larger: .005011			
Core Hardness (after tempering)	Steel: Rockwell C28 - 38			
Plating	See Appendix-A for plating information.			

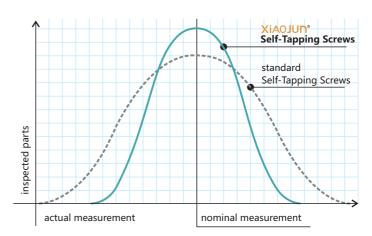
Phillips **Countersunk Head**

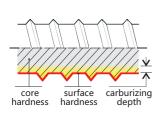




XiAOJUn[®] Suggested use for self starting in thin (.015-.050 thick) metal or resin-filled plywood.

















-plated






Point








Dacromet





THREADS FOR SELF-TAPPING SCREWS TYPE A ANSI B18.6.4									
					C	ł	L		Minimum
^{**}		Threads Per Inch			Minor Diameter		These Lengths or Shorter Have AB Threads		Torsional Strength, Ibin. (STEEL
			Мах	Min	Мах	Min	90o Heads	Csk Heads	SCREWS ONLY)
6	0.1380	18	.141	.136	.102	.096	1/4	5/16	24
7	0.1510	16	.158	.152	.114	.108	5/16	3/8	30
8	0.1640	15	.168	.162	.123	.116	3/8	7/16	39
10	0.1900	12	.194	.188	.133	.126	3/8	1/2	48
12	0.2160	11	.221	.215	.162	.155	7/16	9/16	83
14	0.2420	10	.254	.248	.185	.178	1⁄2	5/8	125
20	0.3200	9	.333	.327	.234	.226	11/16	13/16	250
24	0.3720	9	.390	.383	.291	.282	3/4	1	492
Tole	Tolerance on Length			Up to	1" Incl.:	±0.03	0	ver 1": =	±0.05

THREADS FOR SELF-TAPPING SCREWS TYPE AB						ASME B18.6.4-1998			
Nominal Size or Basic Screw Diameter				D	d		L		Minimum
		Threads Per Inch	Major Diameter		Minor Diameter		Minimum Practical Screw Length		Torsional Strength, Ibin. (STEEL SCREWS
			Мах	Min	Max	Min	90o Heads	Csk Heads	ONLY)
2	.0860	32	.088	.082	.064	.060	3/16	7/32	4
3	.0990	28	.101	.095	.075	.071	3/16	1/4	9
4	.1120	24	.114	.108	.086	.082	7/32	9/32	13
5	.1250	20	.130	.123	.094	.090	1/4	5/16	18
6	.1380	20	.139	.132	.104	.099	9/32	11/32	24
7	.1510	19	.154	.147	.115	.109	5/16	3/8	30
8	.1640	18	.166	.159	.122	.116	5/16	3/8	39
10	.1900	16	.189	.182	.141	.135	3/8	7/16	56
12	.2160	14	.215	.208	.164	.157	7/16	21/32	88
1/4	.2500	14	.246	.237	.192	.185	1/2	19/32	142
5/16	.3125	12	.315	.306	.244	.236	5/8	3/4	290
3/8	.3750	12	.380	.371	.309	.299	3/4	29/32	590
Tole	erance	on Lei	ngth	Up to	1" Incl.:	±0.03	0	ver 1": ±	±0.05

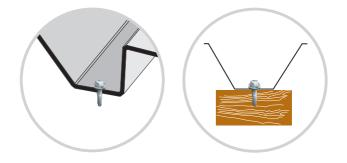
Description	A thread forming tapping screw with wider spaced threads than a Type-AB and a gimlet point				
Applications/ Advantages	For self starting in thin (.015050 thick) metal or resin-filled plywood. 18-8 Stainless steel tapping screws may be used inapplications which require general atmospheric corrosion resistance. Fastening stainless steel parts to aluminum or steel can cause a type of corrosion known as a galvanic couple in some environments.				
Material	Steel: AISI 1016 - 1024 or equivalent steel. Stainless: Austenitic 18-8 stainless steel				
Heat Treatment (Steel only)	Screws shall be quenched in liquid and then tempered by reheating to 650°F minimum.				
Surface Hardness	Steel: Rockwell C45 minimum				
Case Depth (Steel only)	No. 6 diameter: .002007 No. 8 thru 12 diameter: .004009 1/4" and larger: .005011				
Core Hardness (after tempering)	Steel: Rockwell C28 - 38				
Plating	See Appendix-A for information on plating of steel screws.				

Т

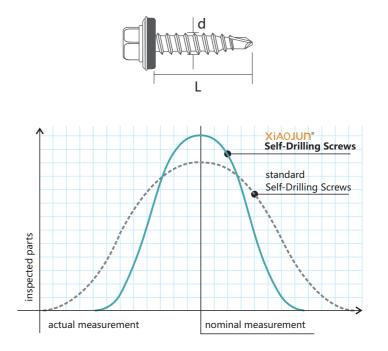
Description	A thread forming tapping screw with spaced threads and a gimlet point			
Applications/ Advantages	For self starting in thin metal or resin-filled plywood. Recommended over a Type-A, particularly in brittle materials.			
Material	Steel: AISI 1016 - 1024 or equivalent steel. Stainless: 18-8 stainless steel.			
Heat Treatment (Steel only)	Screws shall be quenched in liquid and then tempered by reheating to 650°F minimum.			
Surface Hardness	Steel: Rockwell C45 minimum			
Case Depth (Steel only)	No. 4 thru 6 diameter: .002007 No. 8 thru 12 diameter: .004009 1/4" and larger: .005011			
Core Hardness (after tempering)	Steel: Rockwell C28 - 38			
Plating	See Appendix-A for plating information.			

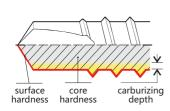
Bi-Metal **Hex Washer Head**





XiAOJUD[®] Suggested drill point #3 maximum drill capacity of 5mm and drill point #5 maximum drill capacity of 12mm





Material BM Bi-Metal









- For medium duty purpose
- Roof deck to steel framing
- Accessories to steel framing

Features

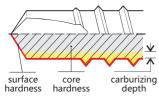
- Precise cutting edges to improve drill performance with less effort
- Point to thread design maximize pullout performance and minimizes backout

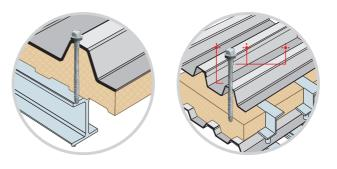
Specifications			
Head Style	Hex Washer head	Product Type	Self-drilling screw
Drive Socket	3/8"	Material	C1022A Carbon steel
Drill Point	Xiaojun®-#3 drill point	Threads Per Inch	14
Diameter	#14	Diameter [mm]	6.3 mm
Width Across Flats [Inches]	0.374"	Width Across Flats [mm]	9.5mm
Thread Major Dia [Inches]	0.248"	Thread Major Dia [mm]	6.3 mm
Thread Minor Dia [Inches]	0.2"	Thread Minor Dia [mm]	5.1mm
Drill Capacity Max [Inches]	0.237"	Drill Capacity Range [mm]	6mm
Washer	EPDM Washer		

Size	Length (inch)	Length (mm)	Drill Point (m/m)	Drill Capacity (m/m)
	3/4"	19	#3	2.0 - 4.0
-	1"	25	#3	2.0 - 4.0
-	1-1/4"	32	#3	2.0 - 4.0
#12-14	1-1/2"	38	#3	2.0 - 4.0
M5.5	2"	50	#3	2.0 - 4.0
-	2-1/2"	63	#3	2.0 - 4.0
-	3"	75	#3	2.0 - 4.0
	3/4"	19	#3	2.0 - 4.0
-	1"	25	#3	2.0 - 4.0
-	1-1/4"	32	#3	2.0 - 4.0
-	1-1/2"	38	#3	2.0 - 4.0
#14-14	2"	50	#3	2.0 - 4.0
M6.3	2-1/2"	63	#3	2.0 - 4.0
	3"	75	#3	2.0 - 4.0
	4"	100	#3	2.0 - 4.0
-	5"	125	#3	2.0 - 4.0

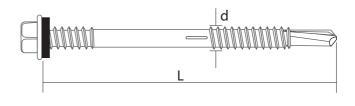
Knurled Double Thread **Hex Washer Head**

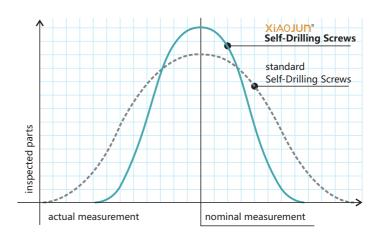






XiAOJUn° Suggested drill point #3 maximum drill capacity of 5mm and drill point #5 maximum drill capacity of 12mm





Material CS

Carbon

Plated

WZP

White Zinc

-plated

Steel



Steel

YZP

Yellow Zinc

-plated







Chrome

-plated





Coating

RS

Ruspert

Point







- Roof and wall panel over rigid insulation to steel framing
- Roof panel over spacer block and insulation to eaves purlin

Features

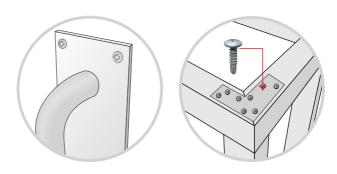
- Double thread for the purpose using exterior roofing environment
- High thread under the head prevents panel stripout
- Point to thread design maximizes pullout performance and minimizes backout

Specifications			
Head Style	Hex Washer head	Product Type	Self-drilling screw
Drive Socket	3/8"	Material	C1022A Carbon steel
Drill Point	Xiaojun®-#3 drill point	Threads Per Inch	14
Diameter	#14	Diameter [mm]	6.3 mm
Width Across Flats [Inches]	0.374"	Width Across Flats [mm]	9.5mm
Thread Major Dia [Inches]	0.248"	Thread Major Dia [mm]	6.3 mm
Thread Minor Dia [Inches]	0.2"	Thread Minor Dia [mm]	5.1mm
Drill Capacity Max [Inches]	0.237"	Drill Capacity Range [mm]	6mm
Washer	EPDM		

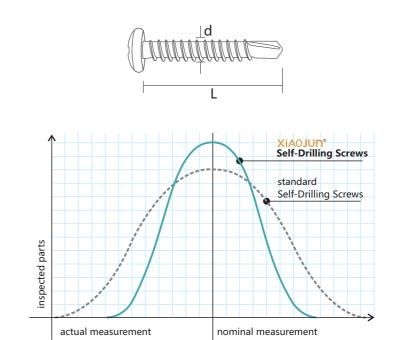
Size	Length (inch)	Length (mm)	Drill Point (m/m)	Drill Capacity (m/m)
	2-3/8″	60	#5	12.0
-	3-5/32″	80	#5	12.0
	4″	100	#5	12.0
-	5″	125	#5	12.0
	6″	150	#5	12.0
	2-3/8″	60	#5	12.0
#14-14 / #12-24 M6.3 / M5.5	3-5/32″	80	#5	12.0
10.57 10.5.5	4″	100	#5	12.0
	5″	125	#5	12.0
	6″	150	#5	12.0
	7″	175	#5	12.0
	8″	200	#5	12.0
	10″	250	#5	12.0
	11″	275	#5	12.0

Phillips **Pan Head**





XiAOJUn° Suggested drill point #2 maximum drill capacity of 2mm and drill point #3 maximum drill capacity of 5mm



Λ surface hardness carburizing core hardness depth



-plated





-plated







Point

Ruspert







-plated

-plated

Magni

Climaseal

Dacromet

- Skin sheet to steel
- Residential steel frame construction
- For light duty purpose
- \bullet Suitable for stitching 1 thick & 1 thin steel plate

Features

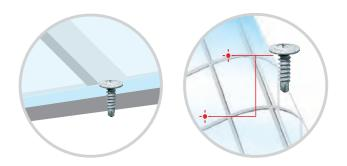
- Pan head design on purpose using
- Non-walking point provides fast material engagement

Specifications			
Drive Socket	#2 Phillips	Product Type	Self-drilling screw
Diameter	#10	Diameter [mm]	4.72 mm
Drill Capacity Max [Inches]	0.150"	Drill Point	XiaoJun®-#2 drill point
Head Style	Pan	Material	Stainless steel
Thread Major Dia	0.186"	Thread Major Dia [mm]	4.72 mm
Thread Minor Dia	0.138"	Thread Minor Dia [mm]	3.51mm
Threads Per Inch	16	Washer	No washer

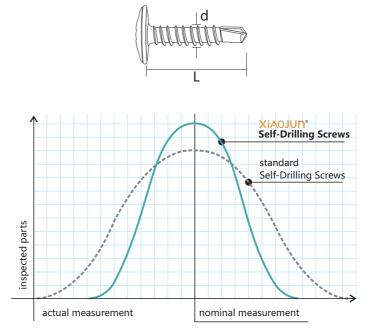
Size	Length (inch)	Length (mm)	Drill Point (m/m)	Drill Capacity (m/m)
	3/8″	10	#2	0.5 - 1.0
#6-20 M3.5	1/2″	13	#2	0.5 - 1.0
1015.5	5/8″	16	#2	0.5 - 1.0
	1/2″	13	#2	1.0 - 2.0
	5/8″	16	#2	1.0 - 2.0
#8-18	3/4"	19	#2	1.0 - 2.0
M4.2	1″	25	#2	1.0 - 2.0
	1-1/4"	32	#2	1.0 - 2.0
	1-1/2"	38	#2	1.0 - 2.0
	1/2"	13	#2	1.0 - 2.0
	5/8″	16	#2	1.0 - 2.0
#** * * *	3/4"	19	#2	1.0 - 2.0
#10-16 M4.8	1″	25	#3	1.0 - 3.0
	1-1/4"	32	#3	1.0 - 3.0
	1-1/2"	38	#3	1.0 - 3.0
	2″	50	#3	1.0 - 3.0

Phillips Truss Head





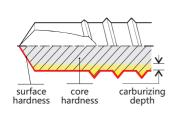
XiAOJUN[°] Suggested drill point #3 maximum drill capacity of 5mm



Point

dp3

Drill Pont







White Zinc

-plated









Magni





- Residential steel frame construction
- For using in objects like polycabonate sheet, shadow cover

Features

- Truss head design on purpose using
- Non-walking point provides fast material engagement

Specifications

Drive Socket	#2 Phillips	Product Type	Self-drilling screw
Diameter	#10	Diameter [mm]	4.72 mm
Drill Capacity Max [Inches]	0.150"	Drill Point	XiaoJun®-#2 drill point
Head Style	Truss	Material	Stainless steel
Thread Major Dia	0.186"	Thread Major Dia [mm]	4.72 mm
Thread Minor Dia	0.138"	Thread Minor Dia [mm]	3.51mm
Threads Per Inch	16	Washer	No washer

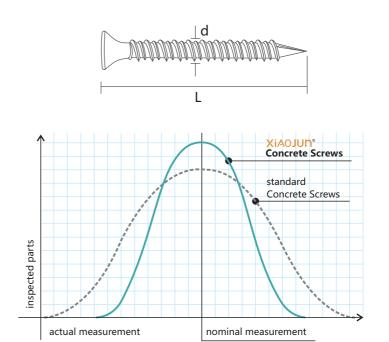
Size	Length (inch)	Length (mm)	Drill Point (m/m)	Drill Capacity (m/m)
	1/2"	13	#2	1.0 - 2.0
	5/8″	16	#2	1.0 - 2.0
#8-18	3/4"	19	#2	1.0 - 2.0
M4.2	1″	25	#2	1.0 - 2.0
_	1-1/4"	32	#2	1.0 - 2.0
	1-5/8″	41	#2	1.0 - 2.0

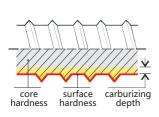
Phillips **Bugle head Hi-Lo thread**





XiAOJUn[®] provide the minimal performance solution to create a stronger grip on the gypsum board









Material

CS

Carbon

Plated

WZP

White Zinc

-plated

-plated

Steel



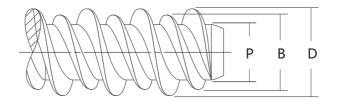


Thread









THREAD	AND HOLE D	IMENSIONS	FOR HIGH-L	OW THREAD FO	RMING SCREWS	Elco*, ANSI B18.6.4
Screw Size	D	D B		P Pilot Hole Di Flexural Modulu		Minimum Torsional Strength,
	High Thread Diameter	Low Thread Diameter	Point Diameter	Up to 200,000 P.S.I.	200,000-400,000 P.S.I.	lb. in. (STEEL SCREWS ONLY)
2-32	.084090	.069	.050058	.0670	.0700	-
4-24	.105115	.086	.061070	.0810	.0860	4
5-20	.119125	.100	.073082	.0935	.0995	9
6-19	.135145	.108	.080090	.1015	.1100	13
7-19	.148158	.130	.089100	.1200	.1250	18
8-18	.160170	.130	.095105	.1200	.1285	18
10-16	.185195	.145	.099110	.1360	.1440	30
12-16	.210220	.167	.125137	.1570	.1660	39
1/4-15	.250260	.200	.161175	.1890	.2010	56
Tolerance on Length			Up to 1 in.	, Incl.: +0, -3/64	Over 1 in.: +	0, -1/16

Description	A thread forming screw with a double-lead, consisting of a high and low thread. The lower thread varies in height from 1/3 to 1/2 that of the higher thread, which is sharper and flatter than a standard thread.						
Applications/ Advantages	For use in plastic, nylon, wood or other low-density materials. Thread design reduces driving torques, enhances resistance to thread stripping, improves pullout strength and lessens risk of cracking the work piece.						
Material	Steel: 1019-1022 or equivalent steel. Stainless: 410 martensitic or 18-8 austenitic stainless steel						
Heat Treatment	Steel: Screws shall be quenched in liquid and then tempered by reheating to 650°F minimum. 410 Stainless: Screws shall be annealed by heating to 1850-1950°F, held at least ½ hour and rapid air- or oil-quenched then reheating to 525°F minimum for at least 1 hour and air cooled to provide the required tensile, yield and hardness properties.						
Case Hardness	Steel: Rockwell C45 minimum						
Case Depth (steel)	No. 2 thru 6 diameter: .002007 No. 8 thru 12 diameter: .004009 1/4" diameter: .005011						
Core Hardness	Steel (after tempering): Rockwell C28 - 36410 Stainless (after tempering): Rockwell C38 - 4218-8 Stainless: Rockwell B100 (approximate)						
Plating	See Appendix-A						

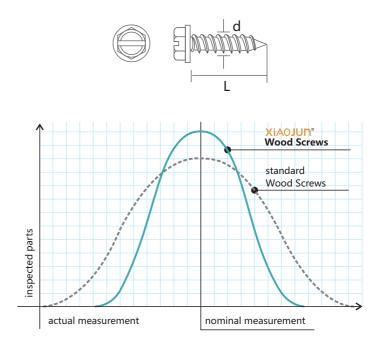
*Elco is the original writer of high-low screw dimensions.

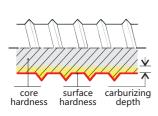
Slotted **Hex Washer Head**





XiAOJUN[®] Suggested use for self starting in thin (.015-.050 thick) metal or resin-filled plywood.













-plated






Point














THREADS FOR SELF-TAPPING SCREWS TYPE A ANSI B18.6.4									
				D	C	ł	L		Minimum
Nominal Size or Basic Screw Diameter		Threads Per Inch	Major Diameter		iameter Minor Diameter		These Lengths or Shorter Have AB Threads		Torsional Strength, Ibin. (STEEL
	Diameter		Мах	Min	Мах	Min	90o Heads	Csk Heads	SCREWS ONLY)
6	0.1380	18	.141	.136	.102	.096	1/4	5/16	24
7	0.1510	16	.158	.152	.114	.108	5/16	3/8	30
8	0.1640	15	.168	.162	.123	.116	3/8	7/16	39
10	0.1900	12	.194	.188	.133	.126	3/8	1/2	48
12	0.2160	11	.221	.215	.162	.155	7/16	9/16	83
14	0.2420	10	.254	.248	.185	.178	1⁄2	5/8	125
20	0.3200	9	.333	.327	.234	.226	11/16	13/16	250
24	0.3720	9	.390	.383	.291	.282	3/4	1	492
Tole	erance	on Lei	ngth	Up to	1" Incl.:	±0.03	0	ver 1": =	±0.05

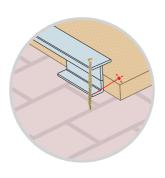
THRE	THREADS FOR SELF-TAPPING SCREWS TYPE AB							ASM B18.6	E 5.4-1998
			I	D	c	1	L		Minimum
Nominal Size or Basic Screw Diameter		Threads Per Inch	Major Diameter		Minor Diameter		Minimum Practical Screw Length		Torsional Strength, Ibin. (STEEL
			Max	Min	Max	Min	90o Heads	Csk Heads	SCREWS ONLY)
2	.0860	32	.088	.082	.064	.060	3/16	7/32	4
3	.0990	28	.101	.095	.075	.071	3/16	1/4	9
4	.1120	24	.114	.108	.086	.082	7/32	9/32	13
5	.1250	20	.130	.123	.094	.090	1/4	5/16	18
6	.1380	20	.139	.132	.104	.099	9/32	11/32	24
7	.1510	19	.154	.147	.115	.109	5/16	3/8	30
8	.1640	18	.166	.159	.122	.116	5/16	3/8	39
10	.1900	16	.189	.182	.141	.135	3/8	7/16	56
12	.2160	14	.215	.208	.164	.157	7/16	21/32	88
1/4	.2500	14	.246	.237	.192	.185	1/2	19/32	142
5/16	.3125	12	.315	.306	.244	.236	5/8	3/4	290
3/8	.3750	12	.380	.371	.309	.299	3/4	29/32	590
Tole	erance	on Lei	ngth	Up to	1" Incl.:	±0.03	Over 1": ±0.05		±0.05

ietal or ing screws					
5					
general stainless a type of e eel.	Description	A thread forming tapping screw with spaced threads and a gimlet point			
	Applications/ Advantages	For self starting in thin metal or resin-filled plywood. Recommended over a Type-A, particularly in brittle materials.			
el mpered by	Material	Steel: AISI 1016 - 1024 or equivalent steel. Stainless: 18-8 stainless steel.			
	Heat Treatment (Steel only)	Screws shall be quenched in liquid and then tempered by reheating to 650°F minimum.			
	Surface Hardness	Steel: Rockwell C45 minimum			
	Case Depth (Steel only)	No. 4 thru 6 diameter: .002007 No. 8 thru 12 diameter: .004009 1/4" and larger: .005011			
	Core Hardness (after tempering)	Steel: Rockwell C28 - 38			
steel screws.	Plating	See Appendix-A for plating information.			

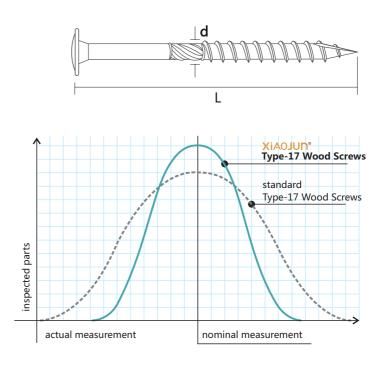
Description	A thread forming tapping screw with wider spaced threads than a Type-AB and a gimlet point
Applications/ Advantages	For self starting in thin (.015050 thick) metal or resin-filled plywood. 18-8 Stainless steel tapping screws may be used inapplications which require general atmospheric corrosion resistance. Fastening stainless steel parts to aluminum or steel can cause a type of corrosion known as a galvanic couple in some environments.
Material	Steel: AISI 1016 - 1024 or equivalent steel. Stainless: Austenitic 18-8 stainless steel
Heat Treatment (Steel only)	Screws shall be quenched in liquid and then tempered by reheating to 650°F minimum.
Surface Hardness	Steel: Rockwell C45 minimum
Case Depth (Steel only)	No. 6 diameter: .002007 No. 8 thru 12 diameter: .004009 1/4* and larger: .005011
Core Hardness (after tempering)	Steel: Rockwell C28 - 38
Plating	See Appendix-A for information on plating of steel screws.

Torx **Washer Head Knurled**





XiAOJUn[®] Suggested use Type-17 suitable any timber to timber applications



Material CS





Carbon

WZP

White Zinc

-plated

Steel

/ZP

Yellow Zinc

-plated



Chrome

-plated



-plated



Point

Type-**17**

Type-17







٨ core hardness surface hardness carburizing depth

• Type 17 timber screws are suitable for fixing metal roofing into timber battens (both hardwood and softwood)

Features

- Fast and Easy application into both Hardwood and Softwood battens
- Prevents the scratching and scouring of the fastener shank thatcan happen during installation.

Specifications			
Drive Socket	Torx	Product Type	Wood screw
Diameter	#10	Diameter [mm]	4.72 mm
Drill Capacity Max [Inches]	0.150"	Drill Point	Xiaojun®-Type 17
Head Style	Wafer	Material	Carbon steel
Thread Major Dia	0.186"	Thread Major Dia [mm]	4.72 mm
Thread Minor Dia	0.138"	Thread Minor Dia [mm]	3.51mm
Threads Per Inch	16	Washer	No washer

PRODUCT	GAUGE	THREAD	LENGTH	HEAD TYPE	SEAL
Type 17	12	11	50mm	Washer Head	With seal
Type 17	12	11	50mm	Washer Head	With Seal
Type 17	12	11	65mm	Washer Head	With seal
Type 17	14	10	50mm	Washer Head	With seal
Type 17	14	10	50mm	Washer Head	With Seal
Type 17	14	10	50mm	Washer Head	With seal
Type 17	14	10	65mm	Washer Head	With seal
Type 17	14	10	65mm	Washer Head	With Seal
Type 17	14	10	75mm	Washer Head	With seal
Type 17	14	10	90mm	Washer Head	With seal

Phillips Countersunk Head Hi-Low

Material

CS

Carbon Steel

Plated

WZP

White Zinc

-plated

Yellow Zinc

-plated

CR

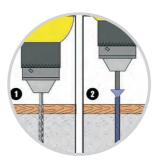
Chrome

-plated

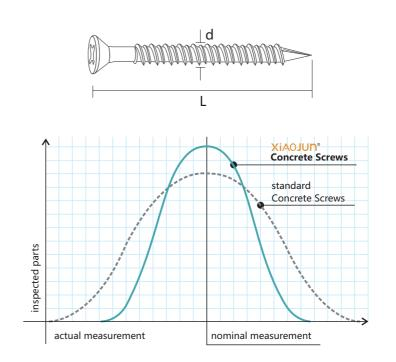
N

Nickel

-plated



XiAOJUD[®] Suggested application maximum thickness of material is 0.6 mm



core surface carburizing depth









Climaseal

Dacromet

- Concrete material fixtures
- Flexible flashing
- Suitable for soft brick & masonry work

Features


- Can be using in exterior environment
- Interal washer design provides more bearing surface
- Hi-lo thread provides smooth power for drilling
- Pre-drilled hole are requested

Specifications Drive Socket #2 Phillips Product Type Concret screw Diameter #10 Diameter [mm] 4.72 mm Drill Capacity Max [Inches] 0.150" **Drill Point** Xiaojun®-#2 drill point CSK Material Carbon steel Head Style Thread Major Dia 0.186" Thread Major Dia [mm] 4.72 mm Thread Minor Dia Thread Minor Dia [mm] 0.138" 3.51mm Washer **Threads Per Inch** 16 No washer

Size	Length (inch)	Dia. x Length (m/m)	Drill Point (m/m)
	2-3/8"	60	Diamond
	3"	75	Diamond
	3-5/32"	80	Diamond
	3-1/2"	90	Diamond
#14	4"	100	Diamond
M6.3	5"	125	Diamond
	5-1/2"	140	Diamond
	6-5/16"	160	Diamond
	7-1/8"	180	Diamond
	7-7/8"	200	Diamond

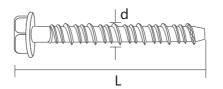
Unslotted Hex Flange Head

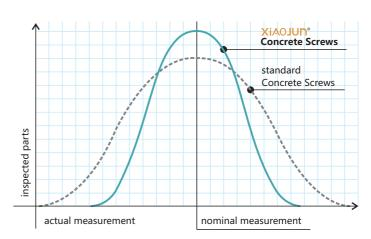




XiAOJUN[°] Suggested Installing with concrete screws are one of the easiest and quickest ways to install on concrete and can be achieved in 3 easy steps: **Step 1:** Drill hole. **Step 2:** Clean out hole.

Step 3: Drive in the screw!





core surface carburizing depth

CS Carbon Steel Plated



Material

YZP Yellow Zinc -plated -plated Nickel -plated







- Concrete material fixtures
- Flexible flashing
- Suitable for soft brick & masonry work

Features

- Can be using in exterior environment
- Interal washer design provides more bearing surface
- Hi-lo thread provides smooth power for drilling
- Pre-drilled hole are requested

Specifications

Head StyleHex Washer headProduct TypeSelf-drilling screwDrive Socket3/8"MaterialC1022A Carbon steelDrill PointXiaojun®-#3 drill pointThreads Per Inch14Diameter#14Diameter [mm]6.3 mmWidth Across Flats [Inches]0.374"Width Across Flats [mm]9.5mmThread Major Dia [Inches]0.248"Thread Major Dia [mm]6.3 mmDrill Capacity Max [Inches]0.237"Drill Capacity Range [mm]6mmWasherNo washerSouth Screwer (Marce Screwer (M				
Drill PointXiaojun®-#3 drill pointThreads Per Inch14Diameter#14Diameter [mm]6.3 mmWidth Across Flats [Inches]0.374"Width Across Flats [mm]9.5mmThread Major Dia [Inches]0.248"Thread Major Dia [mm]6.3 mmThread Minor Dia [Inches]0.2"Thread Minor Dia [mm]5.1mmDrill Capacity Max [Inches]0.237"Drill Capacity Range [mm]6mm	Head Style	Hex Washer head	Product Type	Self-drilling screw
Diameter#14Diameter [mm]6.3 mmWidth Across Flats [Inches]0.374"Width Across Flats [mm]9.5mmThread Major Dia [Inches]0.248"Thread Major Dia [mm]6.3 mmThread Minor Dia [Inches]0.2"Thread Minor Dia [mm]5.1mmDrill Capacity Max [Inches]0.237"Drill Capacity Range [mm]6mm	Drive Socket	3/8"	Material	C1022A Carbon steel
Width Across Flats [Inches]0.374"Width Across Flats [mm]9.5mmThread Major Dia [Inches]0.248"Thread Major Dia [mm]6.3 mmThread Minor Dia [Inches]0.2"Thread Minor Dia [mm]5.1mmDrill Capacity Max [Inches]0.237"Drill Capacity Range [mm]6mm	Drill Point	Xiaojun®-#3 drill point	Threads Per Inch	14
Thread Major Dia [Inches]0.248"Thread Major Dia [mm]6.3 mmThread Minor Dia [Inches]0.2"Thread Minor Dia [mm]5.1mmDrill Capacity Max [Inches]0.237"Drill Capacity Range [mm]6mm	Diameter	#14	Diameter [mm]	6.3 mm
Thread Minor Dia [Inches]0.2"Thread Minor Dia [mm]5.1mmDrill Capacity Max [Inches]0.237"Drill Capacity Range [mm]6mm	Width Across Flats [Inches]	0.374"	Width Across Flats [mm]	9.5mm
Drill Capacity Max [Inches] 0.237" Drill Capacity Range [mm] 6mm	Thread Major Dia [Inches]	0.248"	Thread Major Dia [mm]	6.3 mm
	Thread Minor Dia [Inches]	0.2"	Thread Minor Dia [mm]	5.1mm
Washer No washer	Drill Capacity Max [Inches]	0.237"	Drill Capacity Range [mm]	6mm
	Washer	No washer		

Size	Length (inch)	Dia. x Length (m/m)	Drill Point (m/m)
	2-3/8"	60	Diamond
	3"	75	Diamond
	3-5/32"	80	Diamond
	3-1/2"	90	Diamond
#14	4"	100	Diamond
M6.3	5"	125	Diamond
	5-1/2"	140	Diamond
	6-5/16"	160	Diamond
	7-1/8"	180	Diamond
	7-7/8"	200	Diamond

More Products of Stainless Steel Screws

TXIAOJUN Feel the Power of Screws

Introduction:

Choose from XiAOJUN° selection of stainless steel screws in a wide range of styles and sizes. We offer 304, 304L, 316, 316L, 410, 420, 435, 201grade stainless steel in stock and ready to ship.

Application:

XiAOJUN° Stainless steel screws can be used in a wide variety of applications. From various building projects to construction, renovation, home improvement and DIY applications. They are particularly useful for building, decking and outdoor projects.



Environment Characteristics

To determine the type of environment, an inspection of building in the area is usually necessary

Very Severe Marine (ISO Category 5)



Includes off-shore areas and up to 100m from the high waterline of area with breaking surf.

Warranty Periods	not recommended	no warranty	available
Zinc or yellow zinc			
Painted head			
410 Stainless steel			
Anti-corrosion R3			•
Anti-corrosion R4			•
304 Stainless steel			•

Moderate Marine (ISO Category 3)



Generally between 300m and 1000m from marine surf, although strong prevailing wind may extend this distance. Characterized by occasionally

noticeable slight salt. Airborne salt present but not visible as haze.

Warranty Periods	not recommended	no warranty	available
Zinc or yellow zinc			
Painted head			
410 Stainless steel			
Anti-corrosion R3			•
Anti-corrosion R4			•
304 Stainless steel			•

Note : Warranty period is based on 20-years duration of contructions.

Severe Marine (ISO Category 4)

Generally between 100m from the beach front to approximately 300m inland. In high wind area may



extend further inland depending on prevailing winds and geography of the area. Characterized by Strong salt structures generally a very noticeable deterioration of most building material is evident.

Warranty Periods	not recommended	no warranty	available
Zinc or yellow zinc			
Painted head			
410 Stainless steel			
Anti-corrosion R3			•
Anti-corrosion R4			•
304 Stainless steel			•

Very Severe Industrial (ISO Category 5)



Characterized by heavy fall-out and emission from sacks and strong sulphur and smells. Generally very high rates of

corrosion in most building structures in evident.

Warranty Periods	not recommended	no warranty	available
Zinc or yellow zinc			
Painted head			
410 Stainless steel			
Anti-corrosion R3			•
Anti-corrosion R4			•
304 Stainless steel			•
Not recommended	🔺 no warranty	🔵 available	

Severe Industrial (ISO Category 4)



Characterized by fall-out and emission from stack sulphur and

acid smell. Include only plant buildings themselves and any building immediately under stacks. Also includes buildings with high internal humidity and/or corrosion from operation within.

Warranty Periods	not recommended	no warranty	available
Zinc or yellow zinc			
Painted head			
410 Stainless steel			
Anti-corrosion R3			•
Anti-corrosion R4			•
304 Stainless steel			•

Light Industrial/Urban (ISO Category 2-3)



This environment is widespread in industrial urban area, away from all environments listed above and

typically more than 500m from heavy industrial fall-out or where small industrial lead to a moderate level of fall-out from small stacks etc.

Warranty Periods	not recommended	no warranty	available
Zinc or yellow zinc			
Painted head			
410 Stainless steel			
Anti-corrosion R3			•
Anti-corrosion R4			•
304 Stainless steel			•

Note : Warranty period is based on 20-years duration of contructions.

Industrial (ISO Category 3)

Characterized by fall-out from adjoining severe industrial environments of were small industries



lead to significant industrial fall-out. Generally includes other service buildings located near heavy industrial plants, including out-buildings of the plant itself.

Warranty Periods	not recommended	no warranty	available
Zinc or yellow zinc			
Painted head			
410 Stainless steel			
Anti-corrosion R3			•
Anti-corrosion R4			•
304 Stainless steel			•

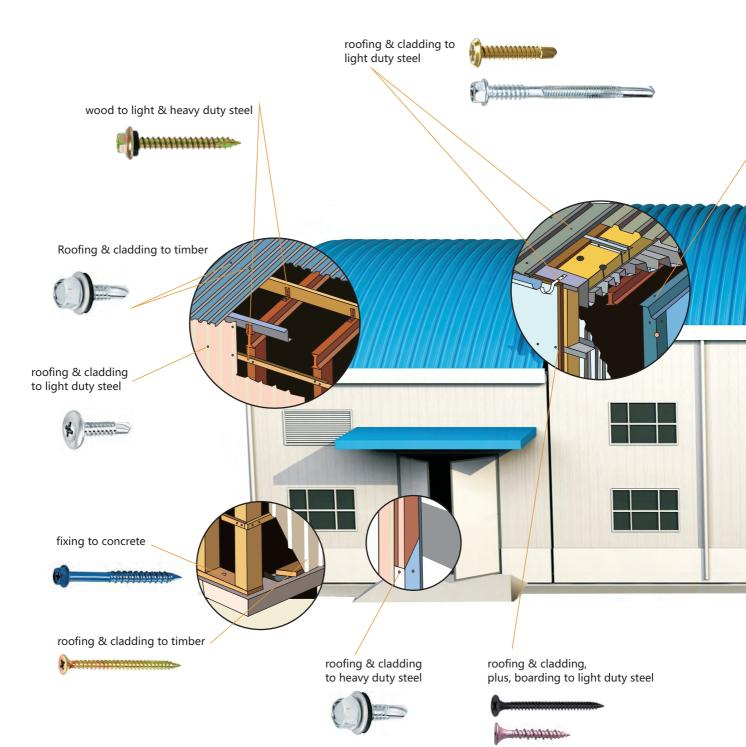
Mild Urban/Rural (ISO Category 1-2)

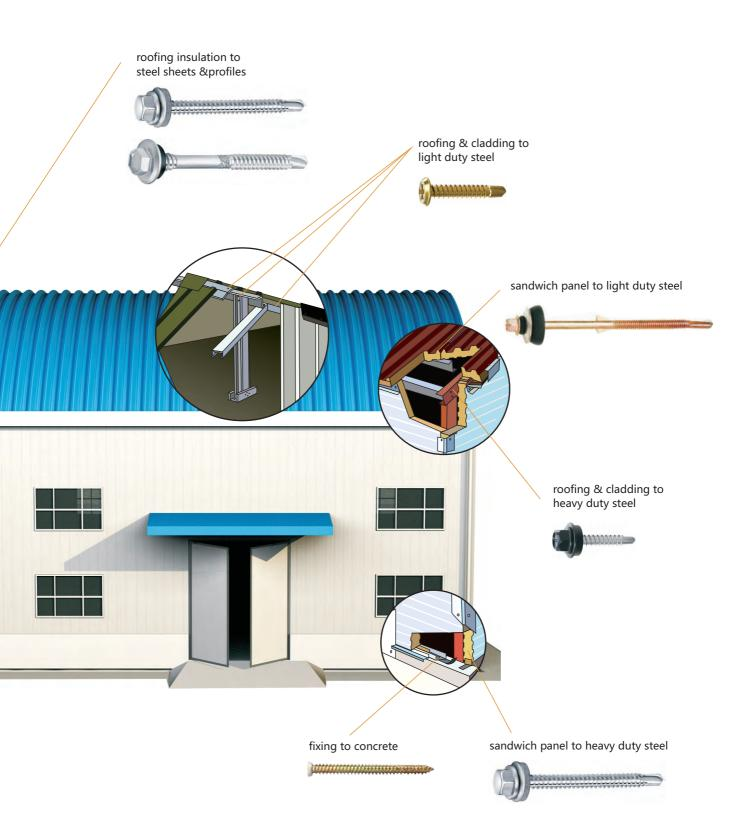


Always from all above environments and corrosive fall out with 2kms.

Warranty Periods	not recommended	no warranty	available
Zinc or yellow zinc			
Painted head			
410 Stainless steel			
Anti-corrosion R3			•
Anti-corrosion R4			•
304 Stainless steel			•
X not recommended	🔺 no warranty	🔵 available	

TixiA0JUN Feel the Power of Screws






410 Stainless Steel

SUS410 Stainless Steel screws

Stainless steel fasteners are a natural choice with stainless steel building components. Where possible, a fastener of similar or superior corrosion resistance to the component should be used. Type 410 is a general-purpose martensitic stainless steel that is frequently used for fasteners. Its resistance to corrosion is not as good as Type 304, but it is satisfactory for many architectural applications.



Custom Options

All our products come in various sizes, styles and can be customized to fit your needs.

What Is Anti-corrosion R3 & R4?

Abstraction

Not solely the omnigenous usage of metal material or as the conductor medium be performed, that particularly issues which come into notice for the metal material are their exposure to every potential destruction and deteriorate environment hence enormous pecuniary loss resulted in.

Lately, satistics shows thereabouts 1million tons above narrated or relative. Therefore, the research of their protection has been the momentous task and the pressing need for engineers and scientists.

Surface Anti-corrosion Treatment

Means apply kinds of protection on the surface of metal to quarantine itself from the corrosives environment and restrain the progress of or reduce the adjoining between corrosive media and metal surface to avoid or mitigate the corrosion situation.

The Reason of Metal Corrosion

Produced by industrial pollution and plenty exhausted fume emission of vehicles, the gaseous, minute particle corrosiveness sulfides as well as chloride teemed within the air and made the major reason of metal eroding.

Anti-corrosion R3, Anti-corrosion R4

This advance technology now are all available to apply to screw & nuts, helps to defense the corrosion once exposure to the sever marine, industrial, critical and air pollution as well. To determine the type of usage and cost, we have contained total solution for your essential.

Typical appearance of heads of fasteners using the salt-spray test

Anti-corrosion R3 & R4 is a superior corrosion resistant fastener finish. When a fastener is treated with Anti-corrosion R3 & R4, its entire surface is covered with polymer coating not susceptible to oxidation. Anti-corrosion R3 & R4 outperfrm all other existing electro-plating and prevent corrosion caused by chemical reaction between dissimilar metals. Anti-corrosion R3 & R4 create an attractive, metallic-grey finish that provide an excellent base surface for color matching paint. It is compatible with all painted and metal-coated surface.

Anti-corrosion Fasteners Deemed ti Comply

Self drilling screws shall exhibit the minimum properties appropriate to the intended usage as given in below.

Anti-corrosion	Maximum Coating Porosity	Coating Type	Minimum Average Coating Thickness	Salt-spray Test
R3	30%	Mechanically plated Tin-Zinc	25μ	1000 hrs
R4	30%	Mechanically plated Tin-Zinc	45μ	1500 hrs

SUS304/316 Bi-metal

SUS304/316 Bi-metal screws

combined together two parts by welding, the one consisting of a stainless head which shall be exposed to air and a stainless shank which undergoes the full-stress after fastened into materials, and the another is a carbon steel hardened for self-drilling and self-tapping.

Configuration



Strength

- A No case-hardening for keeping anti-corrosion high. Surface hardness 350HV
- B Tensile stress value over A2 (700N/mm)
- C Welding strength over the breaking values for torsion and tensile of part B
- D Case-hardening for over 600HV

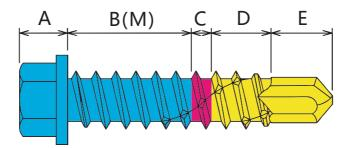






Basic Concept

XiAOJUN° screw combined together two parts by welding, the one consisting of a stainlesshead which shall be exposed to air and a stainless shank which undergoes the pull-stressafter fastened into materials, and the another is a carbon steel hardened for self-drilling andself-tapping.



Basic Configuration

- A : Head part for torque transfer and bearing surface
- B : Thread part for fastening
- C : Welding part
- D : Thread part for tapping
- E : Drilling point

Stainless steel with corrosion resistance (No case-hardening)

Case-hardened carbon steel

Basic strength

- A: No case-hardening for keeping anti-corrosion high, Surface hardness 350HV
- B : Tensile stress value over A2 (700N/mm)
- C : Welding strength over the breaking values for torsion and tensile of part B
- D : Case-hardening for over 600HVE : Case-hardening for over 600HV

Basic surface treatment

Ruspert silver about $8 \sim 12 \mu$, Non-Chrome

Head mark

Basically, the head mark \mathfrak{T} on the Hex Head, On the Pan Head the head mark XJ is placed in synmetry diagonally. These head marks are registered.





Strength of XiAOJUN°

- - - -

The stainless part of XiAOJUN^e screws are manufactured with more than A2-70 strength Description of "A2-70" It consists of 2 sections divided with a hyphen. First section represents stainless steel classes, of which the alphabet indicates stainless steel materials, table 1, and the number chemical compound types, table 2, Second section represents strength classes and the two-digit number is tenth part of tensile strength of a completed product.

POINT

In other words, A2-70 is austenitic stainless, which is non-magnetic and high corrosion resistance, 18-8 stainless SUS-300 series, whose tensile strength is at over 700N/mmi(700MPa)

Table 1															
Steel materia		Magnetism		Harde	Hardenability				Α	usteni	te				
A : Au	ustenite			×			×		- Steel material	A1	A 2	A 2	A 4	ΑΓ	
C : M	artensite	è		0			0		class	AI	A2	A3	A4	A5	
F : Fe	rrite			0			×		-						
Table 2									Strength class	50		70		80	
Chemical compounds of A2				(%	6)	Sof	t meta	l Co	d forn	ning	High s	trength			
Ni	С	Si	Mr	I P	S	Cr	C	U							
8~19	0.1	1	2	0.05	0.03	15~20)	4	-						
Chemical compounds of A4					(%	6)	-								
Ni	С	Si	Mn	Р	S	Cr	CU	Мо							
10~15	0.08	1	2	0.045	0.03	16~18.5	1	2~3	-						

X Values without range indicates the maximal ones.

Reference : JIS Handbook Fasteners&Screw Threads 2003

The material of XiAOJUN° screws is mostly XM7 which is equivalent to A2, 18-8 stainless. but if the cold-forming is not enough, the tensile strength gets no more than around600N/mm(600MPa) and hence twisting and bending occurs during use. However, we produce XiAOJUN° screws at over 700N/mm(700MPa) with our special manufacture know-how.

Therefore A2 stainless steel is of high corrosion resistance and used for kitchenware and equipments in an ordinary factory, but not suitable for use under such environmentsas contacting non-oxidized acid and chloride, such as swimming pool and sea. For such environments, A4 stainless steel, which is often used for food industry and shipbuilding industry, is recommended. A4 XiAOJUN° is available on all items on order.

Technical data of XiAOJUN°

Technical data of stainless parts "A" and "B

Chemical Composition

Austenite SUS-305J1							
Ni	С	Si	Mn	Р	S	Cr	
11.00~13.50	max 0.08	max 1.00	max 2.00	max 0.045	max 0.03	16.5~19.00	

Austenite SUS-XM7

Ni	С	Si	Mn	Р	S	Cr	Cu
8.50~13.50	max 0.08	max 1.00	max 2.00	max 0.045	max 0.03	17.0~19.00	3.0~4.0

Pull Out Value

Thread Dia	Thickness 1.2mm	Thickness 1.6mm	Thickness 2.3mm	Thickness 3.2mm	Thickness 4.0mm	Thickness 6.0mm
4	3260	3618	5952	6702		
5		5490	6060	8624	7716	
5.5			6030	8022	10204	11532
6			6112	9662	10704	13732

Tensile and Shea	<pre>%Test Sheet :2.3mm (N)</pre>		
Thread Dia	Tensile Strength	Shear Strength	
4	6606	5194	
5	8502	6256	
5.6	11634	8042	
6	15440	10732	

Torsion Strength (N.m)					
Thread Dia	Torsion Strength				
4	4.8				
5	6.9				
5.6	9.6				
6	14.7				


Pull-Out Value

4

5

5.6

6



Clearace Hole Dia

4.4

5.4

5.9

6.4

Tensile Strength



Torsion Strength

(%)

(N)



Clearance Hole For Shearing Test (mm)

Thread Dia	Clearace Hole Dia
4	4.7
5	5.7
5.6	6.2
6	6.7

Clearance Hole For Pull-Out Test (mm)

These are measured values, not guaranteed one.

Thread and drill point in carbon steel aren't concerned with the values.

Stainless strength for all screws over A2-70.

For anti-corrosion, hexavalent chromate treatment over zinc plating had been generally applied.

Hexavalent chromium has high corrosion resistance, however, on the other hand, there are hazardous natures that it causes dermatitis and tumor if contacting with your skin for a longtime, and causes cancer if it is stored in a certain amount in your body.

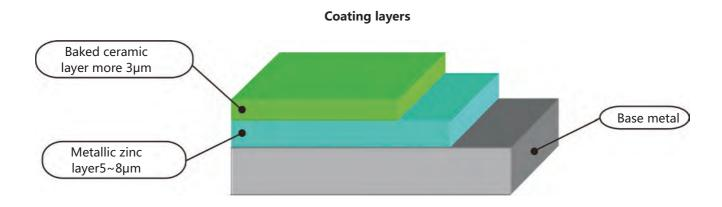
In fact, health hazard was reported because hexavalent chromium was absorbed into land through acid rain and contaminated groundwater, This became a social problem to be solved urgently.

In 2003, European Union nations issued RoHS directive and WEEE directive, which both restrict specified toxic substances, As a result, hexavalent chromium was gradually replaced with trivalent chromium in car and light electric appliance industries in Europe andmovement towards the elimination of hexavalent chromium has been accelerating globally.

XiAOJUN[°] screw has as explained in this catalogue by now, the austenitic stainless shank and it contributes to economical use with resources and cost saving due to the fastening longevity, which should be a drill screw, what we call, quite gentle against environment.

Concept of XiAOJUN° Super Ruspert Plus

Sacrificial protection by zinc in zinc electroplating layer, non-chromium, and a barrier effectby upper baking layer forms the coating with high corrosion resistance.



Ruspert

Ruspert is a combination of the Zinc Nickel alloy plating and non-chrome coating system which realize its superior anti-corrosion performance. With the Ruspert specialty of tough and elaborated film structure, the coating has been reborn as an environmental friendly waterborne system.

Features

01 Waterborne system

Using water as a solvent. Substantially reduce VOC emissions.

02 Chromium-free

Free from the hazardous chromium compound completely.

03 Electrolytic corrosion resistance

Reducing dissimilar metal contact corrosion apparently between the products and aluminum board or plated steel board.

04 Color variation

The basic color is silver and please contact us for color variety request.

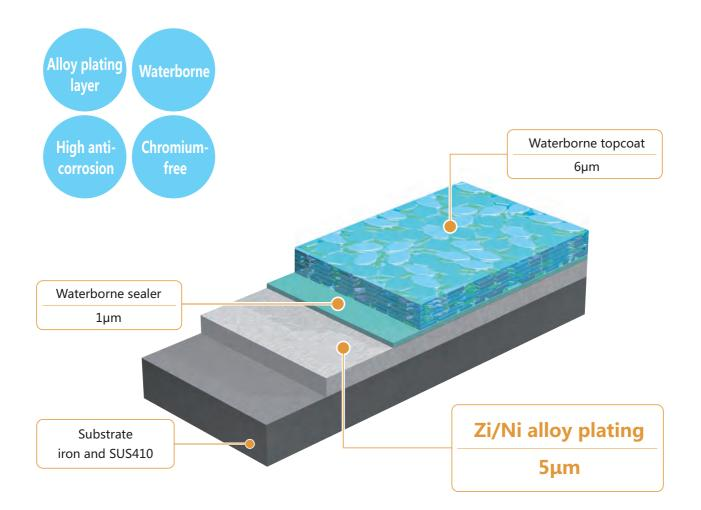
05 Stability of anti-corrosion performance

Zn/Ni alloy plating and waterborne top coat combined by the waterborne sealer which can improve and ensure the stability of the whole anti-corrosion performance.

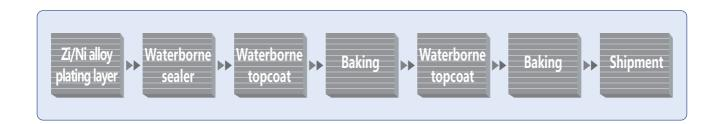
06 Superior corrosion resistance performance

Salt spray test (JIS Z 2371) 2000 Hours No red rust occurred Combined cycle test (JASO M 609-91) 200cycles No red rust occurred

Coating strucure and the corrosion prevention mechanism



Standard treatment process (Dip-spin method)



st Spray coating (1coating) is available depending on the profile of products.

Ruspert Coating - Super Anti-corrosion

What is Ruspert Coating?

Ruspert metal finish is a high-grade, non-organic, tri-layered ceramic surface coating developed to attain optimum performance in the various pollutive and atmospheric conditions that cause corrosion. It consists of three layers:

- •The 1st layer: a metallic zinc layer.
- ·The 2nd layer: a high-grade anti-corrosion chemical conversion film.
- •The 3rd top layer : a baked ceramic top coating.

The unique feature of Ruspert Coating is the tight joining of the baked ceramic top coating and the chemical conversion film thanks to the cross-linking effect. These layers are bonded together with the metallic zinc layer

through chemical reactions, and this unique method of combining layers results in a rigid and dense combination of the coating films.

Ruspert Coating treatment does not attribute its anti-corrosion properties to merely a single material, but the synergy of these three layers, which combined have superb rustproof qualities. Compatible with metal coated and painted surfaces, fasteners coated with Ruspert are resistant to acid and alkaline attack, galvanic corrosion and hydrogen embrittlement

Ruspert Coating Processes

 Material :
 metallic zinc & resin

 Coating Type :
 metallic zinc

 (3 layers)
 dip-coating

 baked ceramic top coating

 Minimun Average Coating Thickness :

 20μ、30μ、40μ

the state of the state of the

Salt-spray Test: 500、 1000、 1500 hrs

Extra-heavy plating provides long corrosion-free service.

EPDM Sealing

Made of macromolecule material, the EPDM seal contains excellent characters of aging, unltraviolet rays resistance and endure to ozone, high temperature and low temperature (-50° C - 150° C)

Hi-grip

Hi-grip is a dual-threaded system that provides positive support to roofing profiles and secures a watertight seal between fastener and roofing sheet during crest fixing.

Drillshield

To enlarge the hole in the profile, and to avoid damage to the protective coating on the shank beneath the roof.

Thread

XIAOJUN fasteners are designed to give the best possible holding power with a low installation torque. As thinner high tensile sections are introduced, our engineers ensure that screws have optimum holding power and pullout strength.

Hi Teks

C-1022 steel case hardened drill point that will drill and thread in structural steel and mild steel. This techology is designed in a manner much the same as a high speed steel drill bits.

Salt-spray Test Result

after 1500 hrs (40µ)



after 1000 hrs (30µ)



after 500 hrs (20µ)



DIN50018 Testing In Alternating Condensation Atomosphere Containing Sulphur Dioxide

1. Purpose and range of application

This standard describes the general condition which must be observed for testing samples in condensation atmosphere containing sulphur dioxide, so that comparable results are obtained when the test is carried out in different laboratories.

The test allows defects in corrosion protection systems to be detected quickly. Exposure to these test atmospheres does not allow any direct conclusions to be drawn regarding the life of the tested components under practical duty conditions. This, however, does not exclude the possibility, once ample experience has been gained regarding the long-term behaviours of specific systems in an industrial atmosphere, of being able to establish a relationship between the behaviour in practical service and the behaviour under test conditions, particularly in atmosphere DIN 50 018 – SFW0.25.

It is advisable to test only identical corrosion protection system simultaneously in one and same test facility, since the possibility of interaction between samples representing different system cannot be excluded.

When different corrosion protection systems are tested simultaneously and different materials are present, it should be borne in mind that different effects are often brought about by sulphur dioxide. Direct comparison of the results of tests on different combinations of corrosion protection systems and materials is therefore not readily permissible.

Sample form, sample preparation, test duration, evaluation of the test and assessment of the results are not the subject of this Standard. Details on these points will be found in the relevant Standards or special specifications, or are to be agreed case by case. In particular, the remarks in DIN 50 905 part 1 to part 3 are to be observed when carrying out this test.

2、Other relevant Standards

- DIN 50 900 Part 1 Corrosion of metals; definitions, general definition.
- DIN 50 900 Part 2 Corrosion of metals; definitions, electrochemical definition.
- DIN 50 900 Part 1 Corrosion of metals; chemical corrosion tests, general.
- DIN 50 900 Part 2 Corrosion of metals; chemical corrosion tests, corrosion values with uniform surface corrosion.
- DIN 50 900 Part 3 Corrosion of metals; chemical corrosion tests, corrosion values with non-uniform corrosion absence of additional mechanical stress.

3、Definitiontress.

According to DIN 50 900 Patr1 and Part2.

4、Test condition

At the star of the first test phase in each cycle the test chamber temperature is raised to $\pm 31^{\circ}$ C over a period of about 1 ½ hours. At the same time condensation forms on the samples. This wetting must persist throughout the further progress of the first test phase. It is during this stage that the test reaches maximum everity through the the simultaneous action of sulphur dioxide.

Note: the sulphur dioxide admitted at the start of the first test phase quickly dissolves to a great extent in the water in the bottom of the test chamber. At the start of the test, therefore, the effective sulphur dioxide concentration in the gas space is only about 1/7 of theoretical concentration. This initial concentration does not remain constant during the first phase, but instead drops sharply at first and thereafter more slowly.

The second test phase starts with the disconnection of the heat supply and the opening or ventilating of the test chamber, which must lead to the establishing after about $1\frac{1}{2}$ hours of the test conditions according to the Table.

Type of test condition		Theoretical SO2 concentration start of a cycle % by vol.			
			0.067*	0.33*	0.67*
Condensation atmosphere		DIN50 018-SFW0.2S	DIN50 018-SFW1.0S	DIN50 018-SFW2.0S	
	Test phase 1 h		8 including heating		
Cycle	Test phase 2 h		16 including cooling (test chamber opened ventilate)		
	Total h		24		
Conditions in test space	Test phase 1	Temperature °C	40±3		
		Relative humidity%	Approx. 100(wetting of test specimens)		
	Test phase 2	Temperature °C	18 to 28		
		Relative humidity%	Max.75		
Water quantity in the test space % by vol.		0.67			

1) For a test facility with a test chamber volume of 300l, the theoretical so2 concentration corresponds to an so2 admission per cycle of 0.2l, 1.0l, 2.0l.

2) For a test facility with a volume of 300l, this concentration corresponds to a quality of2l

* Usually known abroad under the old designation RRSt 1405.

5、Test facility

5.1 Test chamber

Testing in a warm humid atmosphere containing sulphur dioxide requires a test chamber with a volume of at least 300L closed all round and sealed and having walls consisting of a corrosion-resistant material which, moreover, must not influence the corrosion. The test chamber must have a bottom trough capable of being heated and of holding the quantity of water prescribed in the Table. The heating of the test chamber takes place only via this water bath.

A suitable temperature measuring and control device must be available in the test chamber. The temperature is measured in the immediate vicinity of the samples. The valves necessary for pressure equalization and the gas inlet must be located above the

water surface. The roof of the test chamber must be so constituted as to prevent condensate from dripping down on to the samples. The shape and size of the test chamber are optional, provided that the requirements of Section 5 and 7 are fulfilled. The illustration shows a test facility with a chamber volume of 300L.

The test chamber is to be set up in a room without corrosive atmosphere, at room temperature and a relative humidity not exceeding 75%, and so installed that it is protected from draughts and sola irradiation.

5.2 Sample holder

the sample holder must consist of a corrosion-resistant material which also must not influence the corrosion of the sample. it must be so constituted that the samples can be arranged to suit the requirements of Section 6.2.

6 Procedures

6.1 Samples

Only samples which do not affect each other should be tested jointly.

6.2 Arrangement of samples

The samples are to be so arranged in the test chamber that the following spacing is maintained:

- Distance from walls at least 100mm
- Distance of underside of samples from surface of water at least 200mm
- Distance between samples at least 20mm

In the absence of any agreements to the contrary, the total surface area of the suspended samples should amount to $0.5m^2 \pm 0.1m^2$ per 300L of test chamber volume. Special agreements are to be made in respect of samples the surface area of which cannot be determined.

It is importance to ensure that during exposure no condensate can drip on to the samples. Since the same amount of sulphur dioxide is affective in each cycle, the result depends on the size and nature of the total sample surface area loaded. For comparative tests it is therefore indispensable to work each time with the same total sample surface area and samples of like a kind.

It is also important that the material used to mask surface which are not to be exposed should be of a kind which does not reach with sulphur dioxide and also does not influence the test result in any other way.

6.3 Filling the bottom trough

The bottom trough should be filled with the quality of distilled or deionized water stated in the Table. Prior to each cycle the water must be renewed and the test chamber cleaned if necessary.

6.4 Gas supply

Before the sulphur dioxide is admitted the test chamber must be closed.

6.4.1 Supplying sulphur dioxide from steel cylinders. For the exact measurement of the amount sulphur dioxide admitted, commercial-type gas meters or containers with fluid displacement(paraffin oil) may be used.

6.4.2 Generation of sulphur dioxide inside the test facility.

It is also permissible to generate sulpur dioxide inside the test facility by suitable means(e.g. NaHSO3+dilute sulphuric acid)

6.5 Heating

the heating should be switched on immediately after the admission of sulphur dioxide and the test chamber raised to temperature of 40°C over a period of about 1 $\frac{1}{2}$ hours. This temperature must be held to within ± 3 °C at the measuring point.

6.6 Test duration

If the specific test Standards do not lay down any test duration,1,2,5,10 or 20 cycles should be run for preference. The test may be broken off any unacceptable impairment of the appearance or function of the samples occurs or if a given degree of corrosion is reached.

6.7 Test sequence

Each cycle comprises two-test phase corresponding to the Table, i.e. totaling 24 hours. At the end of the first test phase(8 hours)the heating is switched off and the test chamber opened or ventilated.

At the end of the second test phase (18 hours) the bottom trough is emptied, cleaned if necessary, and filled with fresh distilled or deionized water. The test chamber is then closed and solphur dioxide admitted. With the switching on of the heating a new cycle starts.

6.8 Interrupting the test

Test interruptions are to be made up by prolonging the second test phase and are to be indicated in the report. When specimens are to be exposed to only 1 or 2 cycles, the test facility should have been in operation beforehand for at least 1 cycle.

7. Functional check of the test facility

For monitoring the reproducibility the test results given by a test facility, or those of identical test facilities at different locations, it is necessary to carry out a functional check at appropriate intervals. Test facilities with a test chamber volume of 300L are covered by the provision in Sections 7.1 to 7.8.

7.1Test material

7.1.1 Five samples each measuring 50mm wide, 100mm long and 0.6 to



1.5mm thick, of the steel grades St 37(bright as rolled) to DIN 17 100 or St 1405° (bright as rolled) to DIN 1623 part 1 ground with a ceramic wheel of hardness J and 46 grit.

7.1.2 Two blank samples each measuring 250mm wide,400mm long and 1mm thick, of the steel grades St 37(bright as rolled) to DIN 17 100 or St 1405° (bright as rolled) to DIN1623 Part1.

7.2 Sample preparation

Before the functional check is started, the test material according to Section 7.1 should be degreased by using white spirit or another suitable solvent applied with a soft lint-free cloth or a brush, and the sample according to Section 7.1.1 then weighed to the nearest 1 mg. If the weighing cannot be performed immediately after degreasing, the sample should be kept in a desiccator until weighed.

7.3 Performance of the functional check

The five samples according to Section 7.1.1 are arranged vertically in the chamber. The blank samples according to Section 7.1.2 are also arranged vertically on either side of five samples according to Section 7.1.1. The exposure of the samples extends over five cycles corresponding to the test conditions SFW 0.25 according to Section 6.

7.4 Removing the corrosion products

On completion of the functional check the corrosion products are removed from the samples by using an approximately 10% solution of hydrochloric acid(230ml of chemically pure HCLp=1.18g/ml and 730ml of distilled or deionized water), to which 0.1% properly alcohol has been added, at room temperature. After the corrosion products have been removed, the samples are thoroughly rinsed in distilled or deionized water, dried and then kept in the desiccator at room temperature from 18 to 28°C until weighed.

7.5 Weighing the samples

The samples are weighed to the nearest 1mg.

7.6 Evaluation of results

The losses of mass determined are converted to g/m^2 If the mean value found is between 100 and $150m/g^2$ and if the deviation of the individual values from the mean value does not exceed $\pm 20\%$, the test is in conformity with the Standard.

Further Standards

DIN 1623 Part Flat products of steel; cold rolled strip and sheet of mild unalloyed steels;

Quality specifications.

DIN 17 100 Steels for general structural purposes; quality specification(subsequent edition at present in after form. Explanations

Painted System

Advantages

- Customized combination w/screw & washer
- RAL, RR or customized colors option
- Complete automatic production system
- Automatic Spray Painting Machine
- High Production Capacity
- Evenly Painted
- Obvious Head Marking
- Large Automatic Oven with Stabilized Temperature
- Customized Paint Colors (RAL and RR)
- High Quality Paint Powder
- SGS Certified
- Well-managed QC Tests

RAL Colors

RAL 1000	RAL 1001	RAL 1002	RAL 1003	RAL 1004	RAL 1005
RGB 205 186 136 CMYK 26 26 52 0	RGB 208 176 132 CMYK 24 33 51 0	RGB 210 170 109 CMYK 24 36 62 0	RGB 249 168 0 CMYK 4 42 93 0	RGB 228 158 0 CMYK 15 43 96 1	RGB 203 142 0 CMYK 24 47 100 4
RAL 1006	RAL 1007	RAL 1011	RAL 1012	RAL 1013	RAL 1014
RGB226 144 0CMYK14 51 97 1	RGB232 140 0CMYK11 54 97 1	RGB175 128 79CMYK33 50 71 10	RGB221 175 39CMYK20 33 89 0	RGB 227 217 198 CMYK 14 15 24 0	RGB221 196 154CMYK18 24 43 0
RAL 1015	RAL 1016	RAL 1017	RAL 1018	RAL 1019	RAL 1020
RGB 230 210 181 CMYK 13 19 31 0	RGB 241 221 56 CMYK 15 9 82 0	RGB 246 169 80 CMYK 5 42 73 0	RGB 250 202 48 CMYK 8 24 84 0	RGB 164 143 122 CMYK 41 43 50 4	RGB 160 143 101 CMYK 42 40 62 7
RAL 1021	RAL 1023	RAL 1024	RAL 1026	RAL 1027	RAL 1028
RGB 246 182 0 CMYK 8 34 93 0	RGB 247 181 0 CMYK 7 34 93 0	RGB186 143 76CMYK31 44 75 6	RGB 255 255 0 CMYK 13 0 84 0	RGB 167 127 14 CMYK 36 47 100 13	RGB 255 155 0 CMYK 0 49 93 0
RAL 1032	RAL 1033	RAL 1034	RAL 1035	RAL 1036	RAL 1037
RGB226 163 0CMYK17 40 96 0	RGB249 154 28CMYK3 49 90 0	RGB235 156 82CMYK10 47 71 0	RGB 144 131 112 CMYK 48 44 53 9	RGB128 100 63CMYK46 53 75 26	RGB240 146 0CMYK7 52 96 0

 $\ensuremath{\mathbbmm{X}}$ For more information please visit www.ral-colours.com

Self-Drilling Screws

	RAL 2001 RGB 186 72 27 CMYK 22 80 98 13	
RGB 255 178 0 CMYK 2 38 92 0	RAL 2008 RGB 237 107 33 CMYK 6 69 91 1	RAL 2009 RGB CMYK 12
	RAL 3000 RGB 167 41 32 CMYK 25 92 95 22	
RAL 3005 RGB 89 25 31 CMYK 39 93 75 61	RAL 3007 RGB 62 32 34 CMYK 55 79 65 70	RAL 3009 RGB CMYK 40
	RAL 3015 RGB 216 160 166 CMYK 19 45 26 0	RAL 3016 RGB CMYK 27
RAL 3022 RGB 207 105 85 CMYK 20 68 63 4	RAL 3024 RGB 255 45 33 CMYK 0 89 87 0	RAL 3026 RGB 2 CMYK
RAL 3032 RGB 112 29 35 CMYK 34 94 79 49	RAL 3033 RGB 165 58 45 CMYK 27 84 83 22	RAL 4001 RGB 12 CMYK 5
RAL 4005 RGB 118 104 154 CMYK 64 64 16 1	RAL 4006 RGB 144 51 115 CMYK 52 91 23 7	RAL 4007 RGB CMYK 65
RAL 4011 RGB 110 99 135 CMYK 65 63 26 6	RAL 4012 RGB 107 107 127 CMYK 64 56 35 10	RAL 5000 RGB 4 CMYK 84

RAL 5005 RGB 0 83 135 CMYK 93 69 22 8

RAL 2002				
GB		191	57	34
MYK	21	87	94	11

RAL 2009 RGB 222 83 7 CMYK 12 78 100 2

RAL 3001 RGB 155 36 35 CMYK 27 93 90 28

166 61 47

27 83 82 21

255 42 27

0 90 90 0

129 97 131

57 66 28 6

71 36 60

65 87 44 52

49 79 111

55 107 140

81 53 29 8

84 66 34 20

RAL 5007

RGB

CMYK

RAL 3011 RGB 109 52 45 40 78 73 47 CMYK 33 91 83 44

RAL 2003

RAL 2010

RAL 3002

RGB

CMYK

RGB

CMYK

246 120 40

2 65 87 0

208 93 40

18 73 89 5

121 36 35

RGB

CMYK

RAL 3017 RGB 203 85 93 CMYK 22 77 53 4

RAL 3027 RGB 171 39 60 CMYK 27 93 68 18

RAL 4002 RGB 141 60 75 CMYK 38 82 53 26

RAL 4008 RGB 132 76 130 CMYK 58 79 21 4

RAL 5001 RGB 15 76 100 CMYK 90 63 40 27

RAL 5008 RGB 43 58 68 CMYK 81 65 51 48

RAL 5002 RGB 0 56 123 CMYK

RAL 5009 RGB CMYK

99 89 19 8

34 95 120 86 55 36 16

RGB

RAL 5010

RGB 0 79 124 CMYK 93 69 27 12

% For more information please visit www.ral-colours.com

RAL 2005 RGB 226 83 3 CMYK 10 78 100 2

255 77 0 0 80 96 0

RAL 2012

RGB 213 101 77 CMYK 17 71 68 3

RAL 3004 RGB 107 28 35 CMYK

36 94 77 52

RAL 3013

RGB 151 46 37 CMYK 28 89 88 29

RAL 3020 RGB 187 30 16 CMYK 21 96 100 13

RAL 3031 RGB 166 52 55 CMYK 27 88 73 21

RAL 4004 RGB 101 30 56 CMYK 46 93 51 48

RAL 4010 RGB 188 64 119 СМҮК 32 86 28 2

RAL 5003



RGB

CMYK

RAL 5004

25 30 40

84 76 54 71

RGB 155 35 33 27 94 92 28

RAL 3003 134 26 34 CMYK 30 97 87 38

RAL 3012

RAL 3018

RAL 3028

RAL 4003

RAL 4009

RGB

CMYK

RGB

RGB

CMYK

CMYK

RGB

CMYK

RGB

CMYK

RAL 2004

RAL 2011

RGB

CMYK

RGB

CMYK

12 67 98 1

226 110 14

198 132 109

26 55 54 3

199 63 74

21 85 63 7

204 44 36

17 91 92 7

196 97 140

29 73 22 0

157 134 146

45 49 32 2

RAL 5011 RGB 26 43 60 CMYK 89 75 48 55

RAL 5018 RGB 5 139 140 CMYK 82 30 45 4

RAL 5024 RGB 96 147 172 CMYK 67 36 25 1

80 83 60

39 53 42

61 61 54

68 60 64 53

138 153 119

53 31 56 4

49 84 66

4 87 75

87 44 65 35

122 118 105

55 47 53 14

78 47 69 39

77 57 72 62

64 51 72 39

RAL 6003

RAL 6009

RAL 6015

RAL 6021

RAL 6028

RAL 6036

RAL 7003

RGB

CMYK

RAL 5025 RGB 33 105 124 CMYK 84 49 39 14

RAL 5012

RAL 5019

RGB

CMYK

0 137 182

82 38 18 0

0 94 131

90 59 30 11

RGB

CMYK

RAL 6004 RGB 2 68 66 CMYK 89 53 60 47

RAL 6010 RGB 77 111 57 CMYK 72 37 86 23

RAL 6016 RGB 0 105 76 CMYK 87 36 73 24

RAL 6022 RGB 58 51 39 CMYK 64 62 73 62

RAL 6029 RGB 0 111 61 CMYK 87 33 87 20

RAL 6037 RGB 0 139 41 85 21 100 5 CMYK

RAL 7004 RGB 155 155 155 CMYK 46 37 34 0

RAL 5013 RGB 25 49 83 CMYK 93 82 37 37

RAL 5020 RGB 0 65 75 CMYK 91 60 51 43

RAL 5026 RGB 15 48 82 CMYK 96 82 37 37

RAL 6005 RGB 17 66 50 CMYK 86 49 75 53

RAL 6011 108 124 89 CMYK 61 39 67 15

RGB

RGB

CMYK

RGB

CMYK

RAL 6024

RAL 6017 RAL 6018 RGB 88 127 64 70 33 85 14 CMYK

> RAL 6025 0 131 81 RGB 84 27 79 9 CMYK

> > RAL 6033

RAL 7000

RAL 7006

RGB

CMYK

RGB

CMYK

RGB

CMYK

RAL 6032 RGB 35 127 82 CMYK 82 29 76 12

RAL 6038 RGB 0 181 26 CMYK 78 0 100 0

RAL 7005 RGB 108 110 107 CMYK 60 49 49 16 **RAL 5014** RGB 99 125 150 CMYK 68 47 29 4

RAL 5021 RGB

0 117 119 CMYK 85 39 49 13

RAL 6000 RGB 60 116 96 CMYK 77 38 62 17

60 57 46

48 61 58

76 59 61 52

97 153 59

69 21 91 3

94 110 59

64 41 83 24

70 135 127

74 33 49 7

122 136 142

58 42 37 4

118 106 94

54 51 55 20

66 60 70 57

RAL 6006

RAL 6012

RGB

CMYK

RGB

CMYK

RAL 6007 RGB 44 50 34 CMYK 72 58 79 65

RAL 5015

RAL 5022

RAL 6001

RGB

CMYK

0 124 176

85 47 15 0

34 45 90

94 90 31 29

54 103 53

78 38 89 27

RGB

RGB

CMYK

CMYK

RAL 6013 RGB 125 118 90 CMYK 53 45 62 17

RAL 6019 RGB 185 206 172 CMYK 35 11 38 0

RAL 6026 RGB 0 95 78 CMYK 87 41 67 30

RAL 6034 RGB 122 172 172

RAL 7001 RGB 140 150 157 CMYK

CMYK

RAL 7008 RGB 116 94 61 CMYK 50 53 75 31 52 46 57 14

RAL 7009 RGB 93 96 88 CMYK 63 51 56 26

% For more information please visit www.ral-colours.com

RAL 5017 RGB

СМҮК

0 91 140 91 63 23 6

RAL 5023 RGB 66 105 140 CMYK 79 56 28 7

RAL 6002 RGB 50 89 40 CMYK 78 42 95 37

RAL 6008 RGB

55 52 42 CMYK 67 62 71 61

RAL 6014 RGB 71 65 53

CMYK 64 59 68 51

RAL 6020 RGB 55 66 47 CMYK 71 53 76 53

RAL 6027 RGB 126 186 181 CMYK 56 13 32 0

RAL 6035 RGB

25 77 37 85 44 95 46

RAL 7002 RGB 129 120 99

CMYK 59 22 33 0

CMYK 52 38 32 1

Self-Drilling Screws

RAL 7010			
RGB	88 92 86		
CMYK	65 53 56 28		

RAL 7021 RGB 47 50 52 CMYK 74 65 59 59

RAL 7031 RGB 91 104 109 CMYK 67 51 45 18

RAL 7032 RGB CMYK

RAL 7038

RAL 7045

RAL 8002

RAL 8012

RAL 8022

RGB

RGB

CMYK

RAL 9007

RGB

CMYK

CMYK

RGB

CMYK

RGB

CMYK

141 146 149

51 39 35 2

121 77 62

44 66 67 35

102 51 43

26 23 24

75 73 66 83

233 224 210

11 12 19 0

135 133 129

52 44 43 6

42 77 73 50

RGB

CMYK

RGB

CMYK

RAL 7037 RGB 122 123 122 CMYK 56 46 44 9

RAL 7044 RGB 183 179 168 CMYK 34 27 33 0

RAL 8001 RGB 157 98 43 CMYK 33 61 89 21

RAL 8011 RGB 90 56 38 CMYK 48 69 80 54

RAL 8019 RGB 61 54 53 CMYK 67 65 60 56

RAL 9001

RAL 8029 RGB 127 64 49 CMYK 37 74 75 37

RAL 9006 RGB 161 161 160 CMYK 43 34 33 0

83

RAL 7011 RGB 82 89 93 CMYK 69 55 49 27

RAL 7022 RGB 76 74 68 CMYK 65 58 60 41

181 176 161 35 29 36 0

> **RAL 7039** RGB 176 176 169 107 102 94 CMYK 58 51 54 22 37 28 31 0

RAL 7012

RAL 7023

RAL 7033

RGB

CMYK

RGB

CMYK

87 93 94

67 54 50 25

128 128 118

127 130 116

55 42 51 9

54 44 48 9

RGB

CMYK

RAL 7046 RGB 127 134 138 CMYK 56 43 38 5

RAL 8003 RGB 126 75 38 CMYK 39 66 88 37

RAL 8014 RGB 74 53 38 CMYK 55 66 76 59

RAL 8023 RGB 164 87 41 CMYK 30 69 89 20

RAL 9002 RGB 215 213 203 CMYK 20 15 20 0

RAL 9010 RGB 241 236 225 CMYK 77130 **RAL 7013**

RGB 87 80 68 CMYK 61 56 63 38

RAL 7024 RGB 69 73 78 CMYK 71 60 52 38

RAL 7034 RGB 146 136 111 CMYK 47 42 55 8

RAL 7040 RGB 152 158 161 CMYK 47 35 31 0

RAL 7047 RGB 200 200 199 CMYK 26 19 19 0

RAL 8004 RGB 141 73 49 CMYK 34 72 79 30

RAL 8015 RGB 94 47 38 CMYK 43 77 76 55

RAL 8024 RGB 121 80 56 CMXK 43 63 73 35

RAL 9003 RGB 236 236 231 CMYK 96100

RAL 9011 RGB 39 41 43 CMYK 76 67 60 67

RAL 7015 RGB 79 83 88 CMYK 69 58 50 31

RAL 7026 RGB 55 67 69 CMYK 76 59 56 45

RAL 7035 RGB 197 199 196 CMYK 27 19 21 0

RAL 7042

RGB 142 146 145 CMYK 51 39 38 2

RAL 7048 RGB 129 123 115 CMYK 53 47 48 11

RAL 8007 RGB 112 69 42 CMYK 43 67 82 43

RAL 8016 RGB 76 43 32 CMYK 49 74 78 63

117 88 71

43 43 44

241 240 234

49 59 64 31

RAL 8025

RAL 9004

RAL 9016

RGB

CMYK

CMYK 74 67 61 65

RGB

CMYK

RGB

RGB 68 47 41 CMYK 58 69 68 62

RAL 8028 RGB 81 58 42 CMYK 54 65 75 55

RAL 9005 RGB 14 14 16 CMYK 80 76 68 90

RAL 9017 RGB 42 41 42

73 67 62 67

CMYK

※ For more information please visit www.ral-colours.com

7590

RAL 7030

CMYK 74 62 55 47

56 62 66

RAL 7016

RGB

RGB 146 142 133 CMYK 49 41 44 4

RAI 7036 151 147 146

RGB CMYK 47 40 37 2

RAL 7043 RGB

79 82 80 CMYK 67 56 55 34

RAL 8000 RGB 137 105 62

CMYK 43 53 77 23

RAL 8008 RGB

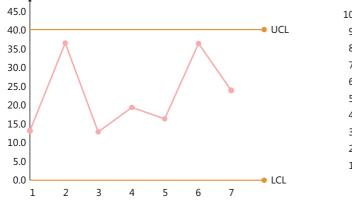
114 74 37 CMYK 43 64 89 41

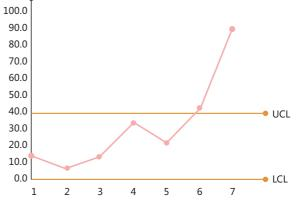
RAL 8017


Packaging Box



Control In Screw Quality








Certifications

Quality assurance is our promise to every customer



Performance Test



Salt Spray Test



Production Process



Packing & Shipping



Feel the Power of Screws

CORPORATE CULTURE



Smart Working

♀ Innovation () Team Work Safe Production

Products in the World





Handan Xiaojun Fastener Manufacturing Co.,Ltd

- Beiduanzhuang Industrial Park, Linmingguan Town, Yongnian, Handan, Hebei, China 057150
- +86 137 3005 6979
- Sigen si
- +86 310 7056 936
- m 🛛 🛞 www.xj-fastener.com